Environmental Product Declaration



In accordance with ISO 14025:2006 and EN 15804:2012+A2:2019/AC:2021 for:





PPG Dekoral Professional Extra Mat

Programme: The International EPD® System, www.environdec.com

Programme operator: EPD International AB EPD registration number: EPD-IES-0017682

Publication date: 2025-01-02 Valid until: 2029-12-16

An EPD should provide current information and may be updated if conditions change. The stated validity is therefore subject to the continued registration and publication at www.environdec.com

EPD of multiple products, based on worst-case results.

EPD of construction products may not be comparable if they do not comply with EN 15804.







General information

Programme information

Programme:	The International EPD® System
Address:	EPD International AB Box 210 60 SE-100 31 Stockholm Sweden
Website:	www.environdec.com
E-mail:	info@environdec.com

Accountabilities for PCR, LCA and independent, third-party verification
Product Category Rules (PCR)
CEN standard EN 15804 serves as the Core Product Category Rules (PCR)
Product Category Rules (PCR): International EPD System, PCR for Construction Products, 2019:14, version 1.3.4.
PCR review was conducted by: Claudia A. Peña, Director of Sustainability at ADDERE Research and Technology
Life Cycle Assessment (LCA)
LCA accountability: Stephen G. McQuown, Senior Product Sustainability Specialist, Product Sustainability CoE
Third-party verification
Independent third-party verification of the declaration and data, according to ISO 14025:2006, via:

Internal auditor: Zixuan Zhang, Product Sustainability Specialist, Product Sustainability CoE

Third-party verification: Epsten Group, Inc. 101 Marietta St. NW, Suite 2600, Atlanta, Georgia 30303, USA www.epstengroup.com



T	hird-	party	verifier	is accre	edited	by A	₹2LA	۱

✓ EPD verification by EPD Process Certification

Procedure for follow-up of data during EPD validity involves third party verifier:

☐ Yes ✓ No

EPD Type: Product specific. This is an EPD is based on white/light color formula.

The EPD owner has the sole ownership, liability, and responsibility for the EPD. This EPD is intended for B2B communication

EPDs within the same product category but registered in different EPD programmes, or not compliant with EN 15804, may not be comparable. For two EPDs to be comparable, they must be based on the same PCR (including the same version number) or be based on fully-aligned PCRs or versions of PCRs; cover products with identical functions, technical performances and use (e.g. identical declared/functional units); have equivalent system boundaries and descriptions of data; apply equivalent data quality requirements, methods of data collection, and allocation methods; apply identical cut-off rules and impact assessment methods (including the same version of characterisation factors); have equivalent content declarations; and be valid at the time of comparison. For further information about comparability, see EN 15804 and ISO 14025.





Company Information

Owner of the EPD: PPG Industries, 1 PPG Place, Pittsburgh, PA, 15272

<u>Contact:</u> <u>Sustainability.COE@ppg.com</u>

<u>Description of the organisation:</u> PPG is a global manufacturer of coatings who is the owner of many

brands through-out Europe, one of these being Dekoral Professional

Coatings.

Product-related or management system-related certifications:

PPG's EHS Policy incorporates the elements of voluntary global industry initiatives, including Responsible Care[®] and Coatings Care[®], which help companies manage safe and environmentally responsible practices in the chemicals and coatings industries. At more than 40 of its facilities, PPG has received ISO 14001:2004 certification.

Name and location of production site(s):

Amsterdam, the Netherlands

Product Information

Product name: PPG Dekoral Professional Extra Mat

Product identification: Products are identified by name

<u>Product description:</u> A new-generation paint with the technology to provide uniformly flat finish of coats which can be repaired. The

paint is designed specifically for ceilings and other poorly illuminated surfaces which are not exposed to heavy use. Based on a combination of the best resins and fillers, the paint produces coats with a perfectly deep matt finish which masks substrate imperfections. The paint is suitable for all construction substrates to be coated, including lime and cement, gypsum, drywall, and fibreglass wallpapers. The paint is highly resistance to

scrubbing.

UN CPC code: 35110

Geographical scope: European Union Countries

LCA Information

<u>Declared unit:</u> The declared unit for this EPD is 1 kg. Conversion factor of the

impact assessment results in this EPD from the declared unit to 1 m2

of substrate covered and protected by the product is 0.122. Conversion factor from the declared unit to 1L product is 1.217

<u>Time representativeness:</u> 2023

<u>Database(s) and LCA software used:</u> Ecoinvent 3.10, Industry Data 2.0; Simapro v. 9.6.0.1.

Electricity usage in A3: Electricity, medium voltage {NL}| electricity, medium voltage, residual mix |

Cut-off, S; Climate impact: 0.711kg CO2eq/kWh (GWP-GHG)

<u>Cut-off rules:</u> Neglected flow in all modules is less than 1% of the energy use and

total mass. Cut-off rules do not apply to Module A1, which is 100%

modelled.

Allocation method: Mass allocation: A3 energy/material inputs and waste outputs are

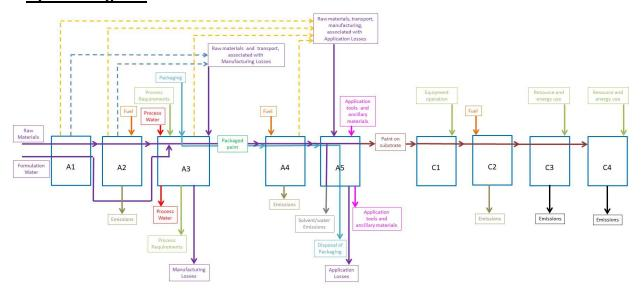
allocated by total products manufactured over 1 year

Description of system boundaries:

The type of EPD is Cradle to Gate with Options (EPD Type b - Modules A1-A3, A4, A5, C1-C4, and D). B modules are excluded since no use phase maintenance, repair or replacement is expected during the technical life time.



System diagram:



Please refer the table below for A1-C4 life cycle stages.

More Information

Modules declared, geographical scope, share of specific data (in GWP-GHG results) and data variation (in GWP-GHG results):

	Product stage		ct stage Construction process stage		Use stage	End of life stage			ge	
	Raw material supply	Transport	Manufacturing	Transport	Construction installation	Use, maintenance, repair, replacement, refurbishment, operational energy and water use	De-construction demolition	Transport	Waste processing	Disposal
Module	A1	A2	А3	A4	A5	B1-B7	C1	C2	C3	C4
Modules declared	Х	Х	Х	Х	Х	ND	Х	Х	Х	Х
Geography	EU27	EU27	NL	EU27	EU27		EU27	EU27	EU27	EU27
Specific data used		10.6%		-	-	-	-	-	-	-
Variation – products	0%		-	-	-	-	-	-	-	
Variation – sites		0%		-	-	-	-	-	-	-

Resource recovery stage Bense-Recovery-Beckering- Botential X EU27	
D X	Resource recovery stage
Х	Reuse-Recovery-Recycling- potential
	D
EU27 - -	Х
-	EU27
-	-
	-
-	-





Content Information

Product components	Weight, kg	Average Weight, kg	Post-consumer material, weight-% of product	Biogenic material, weight-% of product	Biogenic material, kg C/declared unit
Binders	1.95E-01~2.16E-01	2.05E-01	-	-	-
Solvents	6.64E-03~7.34E-03	6.99E-03	-	-	-
Pigments	1.84E-01~2.03E-01	1.93E-01	-	-	-
Water	5.65E-01~6.24E-01	5.94E-01	-	-	-
Others	<0.001	<0.001	-	-	-
Total	1.00E+00	1.00E+00	0	0	0

Packaging materials	Weight, kg	Weight-% (versus the product)	Weight biogenic carbon, kg C/declared unit	PCR material, Weight- % in packaging material
Steel for cans/buckets(Note 1)	3.15E-03	0.31%	0.00E+00	-
Polypropylene for cans/buckets	3.47E-02	3.43%	0.00E+00	-
Cardboard for boxes and pallet interleaves	2.07E-03	0.21%	1.04E-03	-
Wood pallet	5.19E-02	5.14%	2.59E-02	-
Polyethylene for pallet wrap	2.07E-03	0.21%	0.00E+00	-
TOTAL	9.39E-02	9.29%	2.70E-02	-

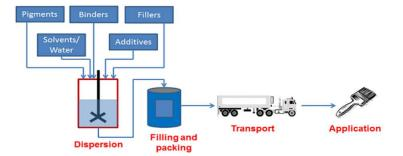
Note 1: Packaging weights are the maximum of the individual products included in the EPD. Packaging weight percentages are assessed on the maximum product weight per declared unit given above.

Dangerous substances from the candidate list of SVHC for Authorisation	EC No.	CAS No.	Weight-% per declared unit
None			

Biogenic carbon content	Product's biogenic carbon content at the factory gate kg C
Biogenic carbon content in product	0.00E+00
Biogenic carbon content in accompanying packaging	2.70E-02

Manufacturing Process

The manufacturing process for coatings primarily involves the mixing and dispersing of raw materials into a homogeneous mixture. Raw materials include pigments and fillers, which provide colour, hiding, and gloss control; resins/binders, which dry to form a solid film and adhere the coating to the substrate and additives, which assist with various coating properties. The product is then shipped to the customers as a set for them to mix at the job site before application.







Assumptions beyond module A3

A4

Transportation distance is assumed to be 850 km according to EU geography and location of PPG factories. Transportation mode is assumed to be by Euro 5 16-32 metric ton truck.

A5

The following sub modules and assumptions are included in A5

- 1. Application tools and ancilliaries: roller, tray and plastic sheeting.
- 2. Disposal of application waste: an estimate of 1% application lost is assumed. Environmental impact of manufacturing and disposal of 1% product lost is included in A5. Solid content of lost products are assumed to be disposed of as nonhazardous waste to incineration without energy recovery.
- 3. Primary packaging (steel, plastic and cardboards) are disposed as general waste. Pallet packaging is disposed as wood waste.
- 4. VOCs were modelled as direct emission to the environment and characterized by their characterization factors according to EVEA Method EN 15804 A2 EPD Ey-DEC 1.16 ei3.10 SP9.6.

C1-C4

- 1. C1: Energy associated with demolition of the substrate structure is prorated for the mass of paint.
- 2. C2: Transportation to disposal is assumed to 30 km and transportation mode is assumed to be by Euro 5 16-32 metric ton truck.
- 3. C3: No waste processing options are considered.
- 4. C4: It is assumed that the paint will be disposed of along with the substrate in a landfill.

D

No benefits and loads beyond the product system boundary were declared since no reuse or recovery occurs for architectural coatings in general. In addition, since landfilling is assumed to be the waste disposal option in C4 module, no "useful energy carrier" is considered leaving the product system. Therefore, no benefit is claimed in module D.

List of excluded processes

- 1. A3: Raw materials and processing for the packaging of the primary and secondary packaging units are excluded from the system.
- 2. Personnel related processes, such as transportation of employees to and from work, are excluded.
- 3. The production and end-of-life processes of infrastructure or capital goods of PPG plants are excluded.
- 4. Construction and infrastructure use of PPG facilities.

Environmental Information

Potential environmental impact – mandatory indicators according to EN 15804 Results per declared unit (1 kg of Dekoral Professional coating)

Indicator	Unit	A1-A3	A4	A 5	B1 - B7	C1	C2	C3	C4	D
GWP - fossil	kg CO ₂ eq.	1.60E+00	1.79E-01	3.63E-01	INA	1.33E-04	2.29E-03	0.00E+00	1.80E-02	0.00E+00
GWP -biogenic	kg CO ₂ eq.	-9.56E-02	3.20E-05	9.83E-02	INA	1.37E-08	4.09E-07	0.00E+00	7.35E-06	0.00E+00
GWP - Iuluc	kg CO ₂ eq.	1.05E-03	5.86E-05	1.98E-04	INA	1.41E-08	7.50E-07	0.00E+00	2.29E-06	0.00E+00
GWP - total	kg CO ₂ eq.	1.51E+00	1.79E-01	4.61E-01	INA	1.33E-04	2.29E-03	0.00E+00	1.80E-02	0.00E+00
ODP	kg CFC 11 eq.	3.52E-08	3.56E-09	8.82E-09	INA	2.49E-12	4.55E-11	0.00E+00	1.27E-10	0.00E+00
AP	mol H ⁺ eq.	1.43E-02	5.59E-04	1.10E-03	INA	1.14E-06	7.15E-06	0.00E+00	2.97E-05	0.00E+00
EP - freshwater	kg P eq.	6.16E-05	1.38E-06	8.97E-06	INA	6.86E-10	1.76E-08	0.00E+00	4.80E-08	0.00E+00
EP - marine	kg N eq.	1.42E-03	1.86E-04	2.29E-04	INA	5.26E-07	2.38E-06	0.00E+00	1.16E-05	0.00E+00
EP-terrestrial	mol N eq.	1.53E-02	2.05E-03	2.13E-03	INA	5.77E-06	2.62E-05	0.00E+00	1.25E-04	0.00E+00
POCP	kg NMVOC eq.	7.44E-03	8.76E-04	1.29E-03	INA	1.76E-06	1.12E-05	0.00E+00	4.80E-05	0.00E+00
ADP - minerals & metals*	kg Sb eq.	1.49E-05	5.86E-07	1.73E-06	INA	6.27E-11	7.50E-09	0.00E+00	9.23E-09	0.00E+00
ADP - fossil*	MJ	3.03E+01	2.51E+00	7.08E+00	INA	1.71E-03	3.21E-02	0.00E+00	9.68E-02	0.00E+00
WDP*	m ³	8.89E-01	1.04E-02	1.60E-01	INA	4.64E-06	1.33E-04	0.00E+00	4.69E-03	0.00E+00

Acronyms

GWP-fossil = Global Warming Potential fossil fuels; GWP-biogenic = Global Warming Potential biogenic; GWP-luluc = Global Warming Potential land use and land use change; ODP = Depletion potential of the stratospheric ozone layer; AP = Acidification potential, Accumulated Exceedance; EP-freshwater = Eutrophication potential, fraction of nutrients reaching freshwater end compartment; EP-marine = Eutrophication potential, fraction of nutrients reaching marine end compartment; EP-terrestrial = Eutrophication potential, Accumulated Exceedance; POCP = Formation potential of tropospheric ozone; ADP-minerals&metals = Abiotic depletion potential for non-fossil resources; ADP-fossil = Abiotic depletion for fossil resources potential; WDP = Water (user) deprivation potential, deprivation-weighted water consumption

Statement: The estimated impact results are only relative statements, which do not indicate the endpoints of the impact categories, exceeding threshold values, safety margins and/or risks.

Variation is defined as the impact indicator results of the worst case product divided by the best case product. For those impact categories which variation is less than 100%, it means smaller number of an indicator is better or has lower environmental impact. Except for GWP indicators, which are determined by the GWP total.

Potential environmental impact – additional mandatory and voluntary indicators Results per declared unit

Indicator	Unit	A1-A3	A4	A5	B1 - B7	C1	C2	C3	C4	D
GWP-GHG[1]	kg CO ₂ eq.	1.61E+00	1.79E-01	3.64E-01	INA	1.33E-04	2.29E-03	0.00E+00	1.80E-02	0.00E+00
Particulate Matter	disease inc.	1.03E-07	1.40E-08	9.31E-09	INA	3.24E-11	1.79E-10	0.00E+00	6.79E-10	0.00E+00
lonizing radiation, human health (IRP)	kBq U235 eq.	5.53E-02	1.15E-03	1.00E-02	INA	4.96E-07	1.47E-05	0.00E+00	4.08E-05	0.00E+00
Eco-toxicity - freshwater (ETP-fw)	CTUe	2.15E+01	6.74E-01	1.37E+00	INA	3.40E-04	8.62E-03	0.00E+00	1.57E+00	0.00E+00
Human toxicity, cancer effect (HTP-c)	CTUh	1.27E-08	1.25E-09	9.53E-10	INA	8.73E-13	1.60E-11	0.00E+00	2.29E-11	0.00E+00
Human toxicity, non-cancer effects (HTP-nc)	CTUh	1.72E-08	1.57E-09	2.16E-09	INA	2.60E-13	2.00E-11	0.00E+00	3.90E-11	0.00E+00
Land use related impacts/Soil quality (SQP)	dimensionless	1.51E+01	1.49E+00	1.23E+00	INA	1.25E-04	1.91E-02	0.00E+00	2.27E-01	0.00E+00

Additional voluntary indicators e.g. the voluntary indicators from EN 15804 or the global indicators according to ISO 21930:2017

Note 1: GWP-GHG is calculated as GWP - total minus any climate change impact (positive or negative) caused by biogenic carbon emission or uptake.


Variation is defined as the impact indicator results of the worst case product divided by the best case product. For those impact categories which variation is less than 100%, it means smaller number of an indicator is better or has lower environmental impact

The results of the impact categories abiotic depletion of minerals and metals, land use, human toxicity (cancer), human toxicity, noncancer and ecotoxicity (freshwater) may be highly uncertain in LCAs that include capital goods/infrastructure in generic datasets, in case infrastructure/capital goods contribute greatly to the total results. This is because the LCI data of infrastructure/capital goods used to quantify these indicators in currently available generic datasets sometimes lack temporal, technological and geographical representativeness. Caution should be exercised when using the results of these indicators for decision-making purposes.

^{*} Disclaimer: The results of this environmental impact indicator shall be used with care as the uncertainties of these results are high or as there is limited experience with the indicator.









				_									
Use of resources													
Results per declared unit													
Indicator	Unit	A1-A3	A4	A5	B1 - B7	C1	C2	C3	C4	D			
PERE	MJ	1.82E+00	4.26E-02	1.40E+00	INA	1.75E-05	5.45E-04	0.00E+00	1.48E-03	0.00E+00			
PERM	MJ	1.02E+00	0.00E+00	-1.02E+00	INA	0.00E+00	0.00E+00	0.00E+00	0.00E+00	0.00E+00			
PERT	MJ	2.84E+00	4.26E-02	3.78E-01	INA	1.75E-05	5.45E-04	0.00E+00	1.48E-03	0.00E+00			
PENRE	MJ	2.87E+01	2.51E+00	8.63E+00	INA	1.71E-03	3.21E-02	0.00E+00	9.67E-02	0.00E+00			
PENRM	MJ	1.56E+00	0.00E+00	-1.56E+00	INA	0.00E+00	0.00E+00	0.00E+00	0.00E+00	0.00E+00			
PENRT	MJ	3.03E+01	2.51E+00	7.08E+00	INA	1.71E-03	3.21E-02	0.00E+00	9.67E-02	0.00E+00			
SM	kg	0.00E+00	0.00E+00	0.00E+00	INA	0.00E+00	0.00E+00	0.00E+00	0.00E+00	0.00E+00			
RSF	MJ	0.00E+00	0.00E+00	0.00E+00	INA	0.00E+00	0.00E+00	0.00E+00	0.00E+00	0.00E+00			
NRSF	MJ	0.00E+00	0.00E+00	0.00E+00	INA	0.00E+00	0.00E+00	0.00E+00	0.00E+00	0.00E+00			
FW	m ³	2.28E-02	3.44E-04	3.22E-03	INA	1.50E-07	4.40E-06	0.00E+00	1.12E-04	0.00E+00			
Acronyms	PERE = Use of renewable primary energy excluding renewable primary energy resources used as raw materials; PERM = Use of renewable primary energy resources used as raw materials; PERT = Total use of renewable primary energy resources; PENRE = Use of non-renewable primary energy excluding non-renewable primary energy resources used as raw materials; PENRM = Use of												

Variation is defined as the impact indicator results of the worst case product divided by the best case product. For those impact categories which variation is less than 100%, it means smaller number of an indicator is better or has lower environmental impact. Except for PERE and PERM, which are determined by the PERT, and PENRE and PENRM, which are determined by the PENRT.

Waste production											
Results per declared unit											
Indicator	Unit	A1-A3	A4	A 5	B1 - B7	C1	C2	C3	C4	D	
Hazardous waste disposed	kg	1.74E-03	7.59E-05	2.88E-03	INA	2.52E-08	9.71E-07	0.00E+00	2.77E-05	0.00E+00	
Non-hazardous waste disposed	kg	4.98E+00	1.46E-01	2.35E-01	INA	1.46E-05	1.87E-03	0.00E+00	3.95E-01	0.00E+00	
Radioactive waste disposed	kg	6.56E-05	8.00E-07	8.01E-06	INA	3.46E-10	1.02E-08	0.00E+00	2.84E-08	0.00E+00	

Output flows											
Results per declared unit											
Indicator	Unit	A1-A3	A4	A5	B1 - B7	C1	C2	C3	C4	D	
Components for re-use	kg	0.00E+00	0.00E+00	0.00E+00	INA	0.00E+00	0.00E+00	0.00E+00	0.00E+00	0.00E+00	
Material for recycling	kg	0.00E+00	0.00E+00	0.00E+00	INA	0.00E+00	0.00E+00	0.00E+00	0.00E+00	0.00E+00	
Materials for energy recovery	kg	0.00E+00	0.00E+00	0.00E+00	INA	0.00E+00	0.00E+00	0.00E+00	0.00E+00	0.00E+00	
Exported energy, electricity	MJ	0.00E+00	0.00E+00	0.00E+00	INA	0.00E+00	0.00E+00	0.00E+00	0.00E+00	0.00E+00	
Exported energy, thermal	MJ	0.00E+00	0.00E+00	0.00E+00	INA	0.00E+00	0.00E+00	0.00E+00	0.00E+00	0.00E+00	

The results of the impact categories abiotic depletion of minerals and metals, land use, human toxicity (cancer), human toxicity, noncancer and ecotoxicity (freshwater) may be highly uncertain in LCAs that include capital goods/infrastructure in generic datasets, in case infrastructure/capital goods contribute greatly to the total results. This is because the LCI data of infrastructure/capital goods used to quantify these indicators in currently available generic datasets sometimes lack temporal, technological and geographical representativeness. Caution should be exercised when using the results of these indicators for decision-making purposes





Other Environmental Performance Indicators

None included

Additional Environmental Information

None included

Additional Social and Economic Information

None included

Information Related to Sector EPD

Not applicable

Differences Versus Previous Versions

Not applicable

References

General Programme Instructions of the International EPD System[®], Version 4.0

EPD International Product Category Rules (PCR) for Construction Products, PCR 2019:14, Version 1.3.4

ISO 14044:2006-10, Environmental Management — Life Cycle Assessment — Requirements and Instructions (ISO 14044:2006); EN ISO 14044:2006

EN 15804+A2:2019, Sustainability of construction works — Environmental Product Declarations — Core rules for the construction products product category