



Environmental Product Declaration

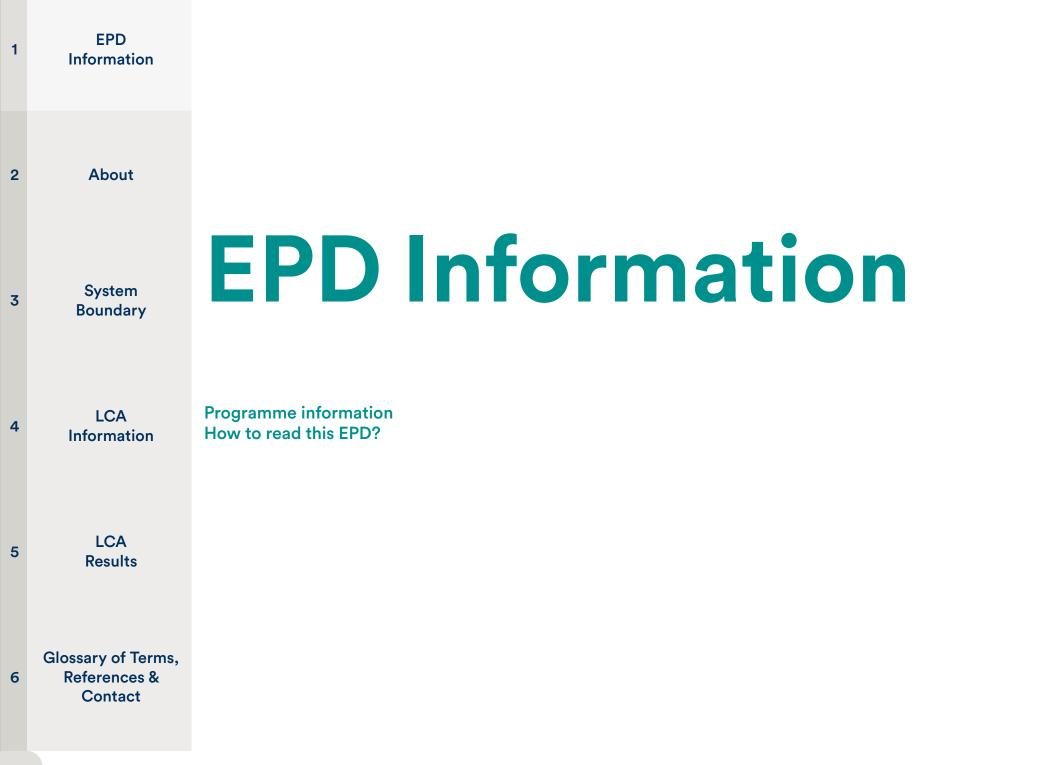
KaDeck one-sided air outlet, dry cooling

Manufactured by Kampmann GmbH & Co. KG in accordance with ISO 14025 and EN 15804:2012+A2:2019/AC:2021

Programme:	The International EPD® System
Programme Operator:	EPD International AB
S-P Code:	S-P-10571
Publication Date:	2023-10-16
Validity Date:	2028-10-15
Geographical Scope:	Global

An EPD should provide current information and may be updated if conditions change. The stated validity is therefore subject to the continued registration and publication at www.environdec.com.





Programme Information

ISO standard ISO 21930 and CEN standard EN 15804 serves as the core Product Category Rules (PCR)

Product Category Rules (PCR):

PCR 2019:14 Construction products, version 1.2.5, Construction EN 15804:2012+A2:2019/AC:2021 Sustainability of Construction Works

PCR review was conducted by: The Technical Committee of the International EPD® System. Review chair: Claudia A. Peña, University of Concepción, Chile

EPDs within the same product category but registered in different EPD programmes may not be comparable. For two EPDs to be comparable, they must be based on the same PCR (including the same version number) or be based on fully-aligned PCRs or versions of PCRs; cover products with identical functions, technical performances and use (e.g. identical declared/functional units); have equivalent system boundaries and descriptions of data; apply equivalent data quality requirements, methods of data collection, and allocation methods; apply identical cut-off rules and impact assessment methods (including the same version of characterisation factors); have equivalent content declarations; and be valid at the time of comparison.

Third-party verification

Independent third-party verification of the declaration and data, according to ISO 14025:2006, via:

EPD verification by individual verifier

Third party verifier: Prof. Ing. Vladimír Koçí, Ph.D., LCA Studio, Šárecká 5,16000 Prague 6 - Czech Republic

Approved by: The International EPD® System

Procedure for follow-up of data during EPD validity involves third party verifier:

Yes x No

Kampmann GmbH & Co. KG has the sole ownership, liability, and responsibility for this EPD.

The International EPD® System

EPD International AB Box 210 60 SE-100 31 Stockholm, Sweden www.environdec.com

How to read this EPD?

An Environmental Product Declaration (EPD) is an ISO Type III Environmental Declaration based on ISO 14025 standard. An EPD transparently reports the environmental performance of products or services from a lifecycle perspective. The preparation of an EPD includes different stages, from acquiring raw materials to the end of life of the final product/service. EPDs are based on international standards and consider the entire value chain. Additionally, EPD is a third-party verified document. This EPD includes several sections described below.

1. General and Program Information

The first part of an EPD has information about the name of the manufacturer and product/service and other general information such as the validity and expiration dates of the document, the name of the program operator, geographical scope, etc. The second page states the standards followed and gives information about the program operator, third-party verifier, etc. The followed Product Category Rule (PCR) is indicated on the second page.

2. Company and Product/Service Information

Information about the company and the investigated product is given in this section. It summarizes the characteristics of the product provided by the manufacturer. It also includes information about the product such as product composition and packaging.

3. LCA Information

LCA information is one of the most important parts of the EPD as it describes the functional/declared unit, time representativeness of the study, database(s) and LCA software, along with system boundaries. The table presented in this part has columns for each stage in the life cycle. The considered stages are marked 'X' whereas the ones that are not considered are labeled as 'NR'. Not all EPDs consider the full life cycle assessment for a product's entire life stages. The 'System Boundary' page is also the place where one can find detailed information about the stages and the assumptions made.

4. LCA Results

The results of the Life Cycle Assessment analysis are presented in table format. The first column in each table indicates the name of the impact category and their measurement units are presented in the second column. These tables show an amount at each life cycle stage to see the impact of different indicators on different stages. Each impact can be understood as what is released through the production of the declared unit of the material—in this case, 1 unit of KaDeck one-sided air outlet, dry cooling. The benefits of reuse/recycling of the declared product is reflected in this section.

The first impact in the table is global warming potential (GWP), which shows how much CO₂ is released at each stage. Other impacts include eutrophication potential, acidification potential, ozone layer depletion, land use related impacts, etc. The second table provides results for resource use and the third table is about the waste produced during the production. The fourth and final table shows the results for the GWP-GHG indicator, which is almost equivalent to the GWP-Total indicator mentioned previously. The only difference is that this indicator excludes the biogenic carbon content by following a certain methodology.

EPD Information

About

System

Boundary

LCA

Information

LCA

Results

About

2

1

3

4

5

Glossary of Terms, References & Contact About the Kampmann Group About KaDeck



6

About the Kampmann Group

The whole is more than the sum of its parts. The Kampmann Group shows why. Kampmann GmbH & Co. KG develops, produces and sells high-quality, customised systems for heating, cooling and ventilating buildings. Kampmann has set itself the goal of creating a feel-good climate in cooperation with its customers and partners. For this reason, the company's employees work for a good climate, for innovations, for sustainability and for cooperation with customers and partners in a spirit of partnership. In terms of sustainability, the goal for our products is to operate as efficient as possible, have a long service life, be versatile and be made of recyclable materials. The company is certified according to DIN EN 9001 and DIN EN ISO 50001.

The company's main site is located in Lingen (DE). In addition, the company has a production site in Łęczyca (PL). The product groups include trench units, fan coils, unit heaters, door air curtains, decentralised ventilation units and air diffusers. The areas of application are, for example, office buildings, commercial and industrial buildings, hotels, retail chains, sales buildings and multi functional halls.



About KaDeck

Versatile and minimalist air conditioning for maximum building comfort.

The latest iteration of the KaDeck is lighter, quieter and just as effective in heating and cooling indoor spaces. Though the KaDeck can be mounted onto any ceiling, its exact specifications allow for easy installation into dropped ceilings commonly found in administrative buildings like offices.

The air inlet directs air flow to the finned tube heat exchanger, through which hot or cold water flows for heating and cooling. The recyclable expanded polypropylene (EPP) interior can house up to two fans, giving customers the choice between uni- and bi-directional air flow depending on their interior layout. The unit is available as a 2- and 4pipe system.

The EPP also provides additional acoustic and thermal insulation for the energy-saving EC tangential fans, resulting in efficient yet discrete air-conditioning. The access panel can be opened tool-free for faster maintenance and repairs.



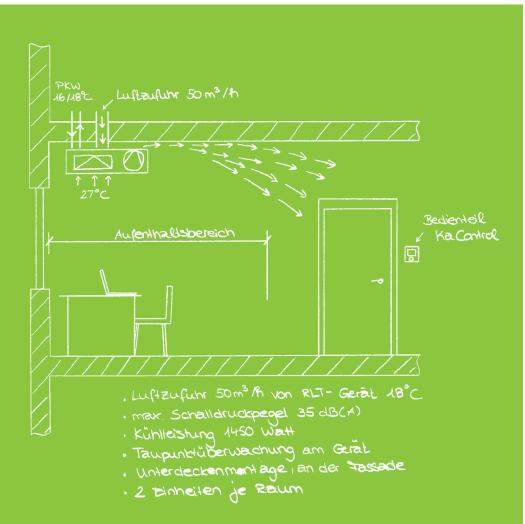
KaDeck

one-sided air outlet

The cooling and heat outputs have been calculated in line with DIN EN 1397:2015 "Waterair fan coils, test methods for establishing the performance". The specific requirements for cooling and heating mode are taken into account in DIN EN 1397.

Fan coils are very often used in acoustically sensitive areas. The units have therefore been optimised in terms of sound emissions.

The acoustic data was recorded in accordance with the provisions of DIN EN 16583 by DIN EN ISO 3744 and DIN EN ISO 3741 in the Kampmann GmbH & Co. KG laboratories.



Kampmann GmbH & Co. KG produces the fan coil KaDeck either one-sided or two-sided and the product has dry and wet cooling options. This EPD is specific for KaDeck one-sided air outlet with dry cooling*. The product can be configurated based on customer demand with two different pipe systems (2-pipe and 4-pipe) and can operate in different voltages. The environmental performance of different configurations were investigated and the results of this study are provided for the 4-pipe system at maximum fan speed (10 V). By disclosing the environmental performance of this reference product, the other product configurations are covered. Heat and cooling outputs of the product for different pipe systems are shown in the table below.


KaDeck one-sided air outlet, dry cooling	2-pipe system	4-pipe system
Heat output [W]	3248	1664
Cooling output [W]	752	646

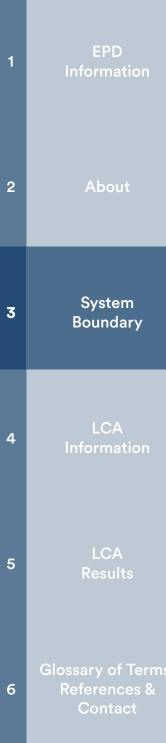
Product Composition

Required materials for the product and its packaging are shown in the table below with the weight percentages.

Material	Weight percentage (%)
Steel	62.9
Aluminium	14.5
Expanded polypropylene (EPP)	9.7
Copper	4.4
Powder	2.8
Polystyrene regenerate (PS regenerate)	1.9
Polypropylene (PP)	1.3
Power supply unit (PSU)	0.9
Printed circuit board (PCB)	0.6
Polyamide (PA)	0.4
Polyvinyl chloride (PVC)	0.2
Others (brass, tin, EPDM, other plastics)	<0.3
Packaging Material	
Paperboard	100

*EPDs for the other configurations are available separately.





System Boundary

System Boundary



A1 - Raw Material

This stage includes raw materials extraction and pre-treatment processes before production. Main materials used in the product are steel, aluminium, EPP, copper, tin and various types of plastics. Environmental impacts of these materials are considered in this stage.

A2 - Raw Material Transport

This stage is relevant for the delivery of raw materials to the production plant and within the plant. Highway transport is the dominant mean of transport at this stage. Transport routes and distances are supplier-specific and provided by the manufacturer.

A3 - Manufacturing

The following production steps are included: production of the required sheet metal parts in the sheet metal prefabrication, final assembly of the sheet metal parts and the other components of the product, testing of products according to the quality management system DIN EN ISO 9001 and packing of the products for the final shipment.

A4 - Transport to Site

This stage is relevant for the delivery of final product to the intended markets and customers. Highway, seaway and airway transportation are involved in this stage. The transport routes and distances are supplier-specific and provided by the manufacturer.

A5 - Installation

The KaDeck is installed by drilling four holes in the load-bearing ceiling, inserting dowels and fitting the threaded rods. By using fender washers and nuts, the threaded rods are fixed to the four corresponding fixing brackets on the unit. For the installation of the KaDeck, four threaded rods, four dowels, four fender washers and four nuts are used. Environmental impacts of these materials are considered.

B2 - Maintenance

Maintenance of the product is necessary during the service life of the product. The recommended maintance cycle for the product is cleaning it two times per year. During the cleaning, the ISO Coarse filter is vacuum cleaned (approximately 2 minutes per product). Per year, this results in 4 minutes of cleaning with a vacuum cleaner. In addition, common cleaning agent of approximately 10 ml (0,01 l) is used per product per year. Thus, the impact of vacuuming and cleaning agent use are considered and their impacts are represented by the functional unit.

System Boundary



B3 - Repair

The only repair of the product, which can be necessary during the life cycle, is the repairing of minor optical damages with a bit of paint. The material use for the repairing is approximately 30 ml of paint in 5 years, which results in 6 ml (0,006 l) per year.

B4 - Replacement of Parts

According to the manufacturer, the fan and valves have to be replaced every 10 years and the PCB every 15 years. In addition, ISO coarse filter is replaced every 5 years. Thus, these impacts based on the material level are analysed and represented by the functional unit.

B6 - Energy Use

Considering the optimum working conditions of the product both for heating and cooling demands and product's service life (20 years), product's energy use is determined. German electricity grid mix is considered. Thus, energy use-related impacts are represented by the functional unit.

C1 - De-construction

This stage includes the impacts during the dismantling of KaDeck from the building. It is assumed that no energy and additional material are needed for the dismantling of the product.

C2 - Waste Transport

This stage includes the transportation of discarded products to the waste processing/disposal area. 50 km distance by trucks is assumed.

C3 - Waste Processing

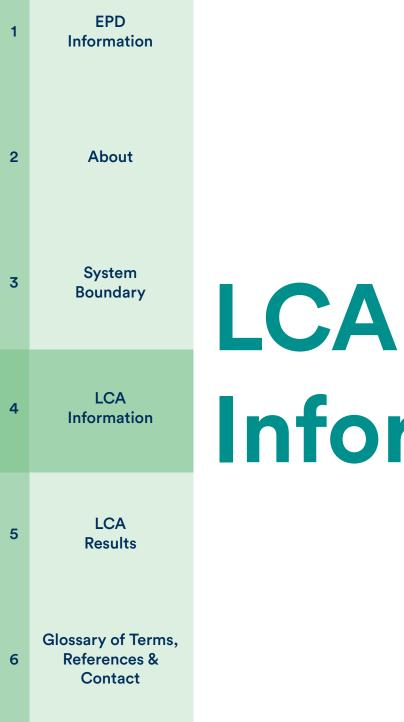
The product mainly consists of two parts: plastics and metals. Except EPP material, plastics are assumed to be 100% incinerated with heat recovery. EPP is 100% recyclable and assumed to be recycled at the end of its use. Metal parts such as steel, aluminium, copper and brass are assumed to be recycled with 76%.

C4 - Disposal

The remaining metal parts (24% of the metals) are landfilled. Its impacts are included in this stage.

D - Future reuse, recycling and energy recovery potentials

Metals that are recycled are assumed to substitute the use of virgin metals. In addition, the benefits of heat recovery from the incineration of plastics are included.



Information

LCA Information

Functional Unit

1 unit of KaDeck one-sided air outlet, at 75 °C water inlet, 65 °C water outlet and 20 °C reference air temperature for heating and 16 °C water inlet, 18 °C water outlet and 27 °C reference air temperature for cooling at maximum fan speed (10 V) with 48% relative humidity.

Conversion factor:

Weight of 1 unit of KaDeck one-sided air outlet, dry cooling is 22.6 kg. Thus, a mass (kg) conversion factor of 0.044 should be used.

System Boundary Cradle to grave and module D (A + B + C + D)

Cut-Off Rules

1% cut-off is applied. Data for elementary flows to and from the product system contributing to a minimum of 99% of the declared environmental impacts have been included.

REACH Regulation

No substances included in the Candidate List of Substances of Very High Concern for authorization under the REACH regulations are present in this product either above the threshold for registration with the European Chemicals Agency or above 0.1% (wt/wt).

Background Data

For all LCA modelling and calculation, Ecoinvent database (v3.9.1) and SimaPro (v9.5) LCA software were used.

LCA Modelling, Calculation and Data Quality

The results of the LCA with the indicators as per EPD requirements are given in the LCA result tables. All energy calculations were obtained using Cumulative Energy Demand (LHV) methodology, while freshwater use is calculated with selected inventory flows in SimaPro according to the PCR. There are no co-product allocations within the LCA study underlying this EPD. The regional energy datasets were used for all energy calculations. For use phase energy calculations, environmental impacts are calculated for one year of operation and German electricity grid mix is used.

Period Under Review

The data used for LCA study concerns the year 2022.

Allocations

Energy consumption and raw material transportation were weighted according to 2022 production figures. In addition, hazardous and non-hazardous waste amounts were also allocated from the total waste generation in 2022.

LCA Information

	Product Stage			Pro	ruction cess Use Stage age									Benefits and Loads			
	Raw Material Supply	Transport	Manufacturing	Transport	Construction Installation	Use	Maintenance	Repair	Replacement	Refurbishment	Operational Energy Use	Operational Water Use	Deconstruction / Demolition	Transport	Waste Processing	Disposal	Future reuse, recycling or energy recovery potentials
Module	A1	A2	A3	A4	A5	B1	B2	B3	B4	B5	B6	B7	C1	C2	Сз	C4	D
Modules Declared	х	х	х	х	x	ND	x	x	x	ND	x	ND	х	х	х	х	х
Geography	GLO	GLO	DE	GLO	GLO	-	GLO	GLO	GLO	-	DE	-	GLO	GLO	GLO	GLO	GLO
Specific Data Used	>90%					-	-	-	-	-	-	-	-	-	-	-	-
Variation - Products	0%					-	-	-	-	-	-	-	-	-	-	-	-
Variation - Sites			0%			-	-	-	-	-	-	-	-	-	-	-	-

(X = Module included, ND = Not declared)

1	EPD Information	
2	About	
3	System Boundary	
4	LCA Information	LCA Results
5	LCA Results	
6	Glossary of Terms, References & Contact	

LCA Results

Impact Category	Unit	A1-A3	A4	A5	B2	B3	B4	B6	C1	C2	C3	C4	D
GWP - Fossil	kg CO ₂ eq	1.28E+02	4.00E+00	2.54E+00	5.90E-02	2.27E-02	2.73E+00	8.43E+00	0.00E+00	1.13E-01	2.77E+00	3.52E-02	-3.66E+01
GWP - Biogenic	kg CO ₂ eq	2.32E+00	1.38E-03	1.09E-01	-5.07E-03	-5.70E-03	4.48E-02	8.32E-01	0.00E+00	9.03E-05	4.15E-02	1.91E-03	-3.18E-01
GWP - Luluc	kg CO ₂ eq	7.13E-01	7.59E-04	2.51E-03	2.40E-03	1.11E-02	2.43E-02	1.41E-02	0.00E+00	5.52E-05	1.53E-05	1.78E-05	-4.06E-02
GWP - Total	kg CO ₂ eq	1.31E+02	4.00E+00	2.65E+00	5.63E-02	2.81E-02	2.80E+00	9.28E+00	0.00E+00	1.13E-01	2.81E+00	3.71E-02	-3.69E+01
ODP	kg CFC-11 eq	2.69E-06	6.97E-08	3.46E-08	2.95E-09	8.54E-10	5.23E-08	9.79E-08	0.00E+00	2.57E-09	3.85E-09	9.95E-10	-7.73E-07
AP	mol H+ eq	1.23E+00	1.73E-02	1.10E-02	2.87E-04	3.98E-04	5.38E-02	2.45E-02	0.00E+00	2.80E-04	4.02E-04	2.51E-04	-5.59E-01
EP - Freshwater	kg P eq	1.05E-01	1.21E-04	9.78E-04	5.19E-05	7.90E-06	4.27E-03	1.22E-02	0.00E+00	8.35E-06	7.12E-06	3.46E-06	-5.03E-02
EP - Marine	kg N eq	1.47E-01	6.66E-03	2.58E-03	8.65E-05	5.34E-05	4.27E-03	6.35E-03	0.00E+00	7.63E-05	2.03E-04	9.78E-05	-4.92E-02
EP - Terrestrial	mol N eq	1.53E+00	7.13E-02	2.36E-02	6.22E-04	2.59E-04	4.97E-02	4.88E-02	0.00E+00	7.83E-04	2.01E-03	1.05E-03	-5.80E-01
POCP	kg NMVOC	5.69E-01	2.38E-02	9.10E-03	1.75E-04	1.16E-04	1.59E-02	1.39E-02	0.00E+00	4.57E-04	5.37E-04	3.71E-04	-2.15E-01
**ADPE	kg Sb eq	9.03E-03	3.49E-06	1.10E-05	4.01E-07	1.72E-07	5.86E-04	9.38E-05	0.00E+00	3.16E-07	8.47E-08	8.58E-08	-5.57E-03
**ADPF	MJ	1.76E+03	5.49E+01	3.56E+01	9.38E-01	3.29E-01	3.85E+01	1.26E+02	0.00E+00	1.72E+00	2.15E-01	8.36E-01	-5.21E+02
**WDP	m³ depriv.	2.61E+01	1.39E-01	-2.43E-01	3.53E-02	2.20E-02	7.95E-01	6.27E-01	0.00E+00	8.20E-03	1.26E-02	2.74E-02	-9.92E+00
PM	disease inc.	9.45E-06	1.27E-07	1.96E-07	2.69E-09	1.92E-09	2.48E-07	1.21E-07	0.00E+00	1.12E-08	3.06E-09	5.48E-09	-2.50E-06
*IR	kBq U-235 eq	1.45E+01	3.34E-02	1.83E-01	8.88E-03	1.90E-03	3.94E-01	1.96E+00	0.00E+00	2.17E-03	1.14E-03	2.53E-03	-7.39E+00
**HTP - C	CTUh	4.54E-07	7.67E-10	1.87E-08	3.27E-11	2.00E-11	1.32E-08	3.11E-09	0.00E+00	5.03E-11	4.02E-10	6.18E-09	-1.66E-07
**HTP - NC	CTUh	1.06E-05	4.27E-08	8.89E-08	7.49E-10	3.58E-10	6.12E-07	1.33E-07	0.00E+00	1.23E-09	2.86E-09	4.23E-07	-5.85E-06
**SQP	Pt	7.20E+02	1.78E+01	1.00E+01	4.95E-01	5.61E-01	1.89E+01	3.10E+01	0.00E+00	1.74E+00	7.47E-02	1.77E+00	-2.09E+02
Acronyms	GWP-total: Climate change, GWP-fossil: Climate change- fossil, GWP-biogenic: Climate change - biogenic, GWP-luluc: Climate change - land use and transformation, ODP: Ozone layer depletion, AP: Acidification terrestrial and freshwater, EP-freshwater: Eutrophication freshwater, EP-marine: Eutrophication marine, EP-terrestrial: Eutrophication terrestrial, POCP: Photochemical oxidation, ADPE: Abiotic depletion - elements, ADPF: Abiotic depletion - fossil resources, WDP: Water scarcity, PM: Respiratory inorganics - particulate matter, IR: Ionising radiation, ETP-FW: Ecotoxicity freshwater, HTP-c: Cancer human health effects, SQP: Land use related impacts, soil guality.												trophication
Legend	A1: Raw Mater Use, C1: Decor	ial Supply, A nstruction / [2: Transport, Demolition, C	A3: Manufa C2: Transpor	cturing, A4: t, C3: Waste	: Transport, A Processing,	A5: Installatio C4: Disposa	on, B2: Main al, D: Benefit	tenance, B3: s and Loads	Repair, B4: F Beyond the	Replacement System Bour	, B6: Operat ndary.	ional Energy
*Disclaimer 1	This impact ca due to possible from radon and	e nucléar aco	cidents, occu	pational exp	osure nor du	ue to radioac	tive waste d	isposal in un					
**Disclaimer 2	The results of t indicator.	this environr	nental impac	t indicator s	hall be used	with care as	the uncerta	inties on the	ese results ar	e high or as	there is limit	ed experiend	ced with the

Resource use													
Impact Category	Unit	A1-A3	A4	A 5	B2	B 3	B4	B6	C1	C2	C3	C4	D
PERE	MJ	3.07E+02	3.72E-01	2.60E+00	2.73E-01	1.30E-01	8.63E+00	3.64E+01	0.00E+00	2.51E-02	1.56E-02	5.08E-02	-6.67E+0
PERM	MJ	0.00E+00	0.00E+00	0.00E+00	0.00E+00	0.00E+00	0.00E+00	0.00E+00	0.00E+00	0.00E+00	0.00E+00	0.00E+00	0.00E+0
PERT	MJ	3.07E+02	3.72E-01	2.60E+00	2.73E-01	1.30E-01	8.63E+00	3.64E+01	0.00E+00	2.51E-02	1.56E-02	5.08E-02	-6.67E+0
PENRE	MJ	1.76E+03	5.49E+01	3.56E+01	9.43E-01	3.37E-01	3.85E+01	1.26E+02	0.00E+00	1.72E+00	2.15E-01	8.35E-01	-5.21E+0
PENRM	MJ	0.00E+00	0.00E+00	0.00E+00	0.00E+00	0.00E+00	0.00E+00	0.00E+00	0.00E+00	0.00E+00	0.00E+00	0.00E+00	0.00E+0
PENRT	MJ	1.76E+03	5.49E+01	3.56E+01	9.43E-01	3.37E-01	3.85E+01	1.26E+02	0.00E+00	1.72E+00	2.15E-01	8.35E-01	-5.21E+0
SM	kg	4.36E-01	0.00E+00	0.00E+00	0.00E+00	0.00E+00	0.00E+00	0.00E+00	0.00E+00	0.00E+00	0.00E+00	0.00E+00	0.00E+0
RSF	MJ	0.00E+00	0.00E+00	0.00E+00	0.00E+00	0.00E+00	0.00E+00	0.00E+00	0.00E+00	0.00E+00	0.00E+00	0.00E+00	0.00E+0
NRSF	MJ	0.00E+00	0.00E+00	0.00E+00	0.00E+00	0.00E+00	0.00E+00	0.00E+00	0.00E+00	0.00E+00	0.00E+00	0.00E+00	0.00E+00
FW	m³	1.51E+00	6.06E-03	6.19E-02	1.78E-03	4.10E-04	4.57E-02	5.13E-02	0.00E+00	3.41E-04	1.31E-02	9.15E-04	-2.73E-0
Acronyms	materials Use of no Renewat	se of renewa s, PERT: Tota on-renewable ble secondar	l use of rené e primary en	wable prima ergy resourc	ry energy, Pl ces used as r	ENRE: Use o aw materials	f non-renew s, PENRT: Tc	able primary stal use of no	energy excl	udina resou	rces used as	raw materia	ils. PENRM
Waste & Output F	ows												
Impact Category	Unit	A1-A3	A4	A5	B2	B3	B4	B6	C1	C2	C3	C4	D
HWD	kg	0.00E+00	0.00E+00	0.00E+00	0.00E+00	0.00E+00	0.00E+00	0.00E+00	0.00E+00	0.00E+00	0.00E+00	0.00E+00	0.00E+0
NHWD	kg	5.11E+00	0.00E+00	0.00E+00	0.00E+00	0.00E+00	0.00E+00	0.00E+00	0.00E+00	0.00E+00	0.00E+00	0.00E+00	0.00E+0
RWD	kg	0.00E+00	0.00E+00	0.00E+00	0.00E+00	0.00E+00	0.00E+00	0.00E+00	0.00E+00	0.00E+00	0.00E+00	0.00E+00	0.00E+0
CRU	kg	0.00E+00	0.00E+00	0.00E+00	0.00E+00	0.00E+00	0.00E+00	0.00E+00	0.00E+00	0.00E+00	0.00E+00	0.00E+00	0.00E+0
MFR	kg	0.00E+00	0.00E+00	0.00E+00	0.00E+00	0.00E+00	0.00E+00	0.00E+00	0.00E+00	0.00E+00	1.41E+01	0.00E+00	0.00E+0
MER	kg	0.00E+00	0.00E+00	0.00E+00	0.00E+00	0.00E+00	0.00E+00	0.00E+00	0.00E+00	0.00E+00	1.04E+00	0.00E+00	0.00E+0
EE (Electrical)	MJ	0.00E+00	0.00E+00	0.00E+00	0.00E+00	0.00E+00	0.00E+00	0.00E+00	0.00E+00	0.00E+00	0.00E+00	0.00E+00	0.00E+0
EE (Thermal)	MJ	0.00E+00	0.00E+00	0.00E+00	0.00E+00	0.00E+00	0.00E+00	0.00E+00	0.00E+00	0.00E+00	0.00E+00	0.00E+00	0.00E+0
Acronyms	HWD: Ha for recyc	azardous was ling, MER: N	ste disposed laterials for	, NHWD: No energy reco	on-hazardous very, EE (Ele	s waste dispo ctrical): Exp	osed, RWD: orted energ	Radioactive y electrical,	waste dispo EE (Thermal	sed, CRU: Co): Exported	omponents f energy therr	or reuse, MI nal.	R: Materia
Climate impact													
Indicator	Unit	A1-A3	A4	A5	B2	B3	B4	B6	C1	C2	C3	C4	D
*GWP-GHG	kg CO ₂ e	q 1.31E+02	4.01E+00	2.61E+00	6.19E-02	3.39E-02	2.78E+00	8.56E+00	0.00E+00	1.13E-01	2.77E+00	3.54E-02	-3.67E+0
GWP-GHG = Global War * The indicator includes indicator is thus equal to	all greenh	ouse gases i	ncluded in C	WP-total bu	ut excludes	biogenic car	ology bon dioxide	uptake and	emissions a	nd biogenic	carbon sto	ed in the pr	oduct. Thi

References

ISO 9001:2015/ Quality Management Systems

ISO 50001:2018/ Energy Management Systems

GPI/ General Programme Instructions of the International EPD® System. Version 4.0.

ISO 14020:2000/ Environmental Labels and Declarations — General principles

EN 15804:2012+A2:2019/AC:2021 Sustainability of construction works - Environmental Product Declarations — Core rules for the product category of construction products

ISO 14025/ DIN EN ISO 14025:2009-11: Environmental labels and declarations - Type III environmental declarations — Principles and procedures

ISO 14040/44/ DIN EN ISO 14040:2006-10, Environmental management-Life cycle assessment-Principles and framework (ISO 14040:2006) and Requirements and guidelines (ISO 14044:2006)

PCR for Construction Products and Construction Services/ Prepared by IVL Swedish Environmental Research Institute, Swedish environmental Protection Agency, SP Trä, Swedish Wood Preservation Institute, Swedisol, SCDA, Svenskt Limträ AB, SSAB, The International EPD System, 2019:14 Version 1.2.5 DATE 2022-11-01

The International EPD® System/ The International EPD® System is a programme for type III environmental declarations, maintaining a system to verify and register EPD®s as well as keeping a library of EPD®s and PCRs in accordance with ISO 14025. www.environdec.com

Ecoinvent / Ecoinvent Centre, www.ecoinvent.org

SimaPro/SimaPro LCA Software, Pré Consultants, the Netherlands, www.pre-sustainability.com

https://www.kampmanngroup.com/

Contact Information

The International EPD® System www.environdec.com

Programme & Programme operator

Kampmann GmbH & Co. KG

Owner of the declaration

Friedrich-Ebert-Str. 128-130 49811 Lingen (Ems)



EPD International AB Box 210 60 SE-100 31 Stockholm, Sweden

www.environdec.com info@environdec.com

Contact person: Imke Klompmaker

Phone: +49 591 7108-279 E-mail: imke.klompmaker@kampmann.de

> info@kampmanngroup.com www.kampmanngroup.com

Metsims Sustainability Consulting

LCA practitioner and EPD Design

Sustainability Consulting

The United Kingdom: 4 Clear Water Place Oxford OX2 7NL, UK 0 800 722 0185

www.metsims.com info@metims.com

3rd party verifier



Prof. Ing. Vladimír Kočí, Ph.D.,

Šárecká 5,16000 Prague 6 - Czech Republic www.lca.cz



Kampmann GmbH & Co. KG Friedrich-Ebert-Str. 128-130 49811 Lingen (Ems) Germany

+49 591 7108-660 info@kampmanngroup.com

kampmanngroup.com

 \rightarrow

