## ENVIRONMENTAL PRODUCT DECLARATION

# ECOLEAN® AIR ASEPTIC PACKAGES

ECOLEAN PRODUCTION SITE: LAHORE, PAKISTAN





IN ACCORDANCE WITH ISO 14025 Date of validity 2028-09-25 Date of publication 2023-09-25 Registration number S-P-10506

Programme: The International EPD® System www.environdec.com Programme operator: EPD International AB

An EPD should provide current information, and may be updated if conditions change. The stated validity is therefore subject to the continued registration and publication at www.environdec.com.



ECOLEAN LIGHTWEIGHT PACKAGING HAS BECOME A HEAVYWEIGHT ARGUMENT

Ecolean was founded in 1996 in Helsingborg, Sweden, and innovation has always been fundamental for Ecolean. The Ecolean concept is to use a minimal amount of raw materials to produce a unique flexible lightweight package, and a filling system for liquid food products.

Ecolean is established on the market as a full system supplier producing both filling machines and lightweight packages. Ecolean presently employs more than 450 people. Ecolean has its headquarter in Helsingborg, Sweden and production sites in Sweden as well as China and Pakistan. The production of filling machines and manufacturing of packaging material takes place in Helsingborg. The package forming plants in Sweden, China and Pakistan convert the packaging material film into a range of hermetically sealed ready-to-fill packages in a variety of different sizes.

Ecolean has commercial activities in 20 countries, the largest markets being China, Pakistan and Vietnam.



2 Ecolean® Air Aseptic packaging


# THE IMPORTANCE OF A LIFE-CYCLE APPROACH

By using the life-cycle approach, Ecolean can identify the areas with the most environmental impact and work to reduce it. The fundamental premise behind the Ecolean production process is the minimisation and efficient use of raw materials and energy, from the very start.

Ecolean believes in using less raw material. Reducing the amount of packaging material used, transported and disposed of, benefits the entire product life-cycle.

The Environmental Product Declaration (EPD) is an independently verified and registered document, based on verified life-cycle assessment (LCA) data. By using EPDs in accordance with the international EPD system, Ecolean can communicate the environmental performance of its products in a transparent way. This EPD follows the Product Category Rules (PCR) for Packaging UN CPC 36490 2019:13, version 1.1, as well as the principles and procedures of ISO 14025:2006. The EPD has been externally verified by an independent verifier approved by the technical committee of EPD International. The environmental impacts of different EPDs can be compared only taking into account all the technical information supporting the functional unit definition as requested by the PCR.

This EPD covers the production of packages for the Pakistan market. The packaging material is produced in Sweden and transported to the Pakistan plant where the packages are printed and formed.



# ECOLEAN® AIR ASEPTIC UNIQUE, EYE-CATCHING AND CONVENIENT TO USE





125 ml

B

EASY ON

250 ml

Total weight	125 ml	200 ml	250 ml
gram/package	5.0	6.0	6.5
Height (mm)	130	165	185
Width (mm)	103	103	103
Depth (mm)	0.544	0.544	0.544

Ecolean Air Aseptic packaging brings healthy, flavourful and exciting food products to people all over the world – without the limitations of refrigerated distribution. These products can travel long distances, handle harsh environments and withstand long-term storage at ambient temperatures.

The Ecolean<sup>®</sup> Air Aseptic lightweight package is suitable, with its unique and eye-catching shape, for filling products such as; white milk, flavoured milk, drinking yoghurts, juice drinks, nectars, ice tea etc.

Ecolean<sup>®</sup> Air Aseptic packages, produced in the plant in Pakistan are available in three different sizes: 125 ml, 200 ml and 250 ml. In addition to these sizes, the Ecolean product range also consists of 500 ml, 750 ml and 1000 ml for ambient distribution. These sizes are however, not manufactured in Pakistan and not included in this report.

4 Ecolean® Air Aseptic packaging

### PRODUCTION PLANT CERTIFICATES

Packaging material and packaging forming production, Sweden: ISO 14001, BRC Packaging, ISO 22000, Halal, FDA/IMS Packaging forming production, Pakistan: ISO 9001, ISO 14001, ISO/FSSC 22000, ISO 45001, Halal

#### Ecolean<sup>®</sup> Air Aseptic

The package format is a stand-up pouch, with a multilayer structure including light and gas barriers that protects its content. The Ecolean® Air Aseptic package is produced in a three step process. First, a multilayer film is produced in a co-extrusion process at Ecolean's manufacturing plant in Sweden. The film is then shipped by boat to the converting plant in Pakistan, where the film is printed. In the final step, the film is folded and converted into hermetically sealed, ready-tofill packages on reels. At the customer site, these reels are inserted into an Ecolean filling machine and filled with liquid food products.

#### Sterilisation of aseptic packages

In order to ensure the highest possible food safety, Ecolean has chosen a non-chemical sterilisation alternative in order to insure that food contact surfaces are never exposed to any chemicals. The inside of the package is sterilised under secure and controlled conditions with the use of electron-beam technology at the Ecolean package converting site.

#### Materials

The packages are made of:

• Polyolefins (PE, PP)

- Dolomite
- Pigments for colour and light protection
- Barrier layer (EVOH) to protect the content from oxygen

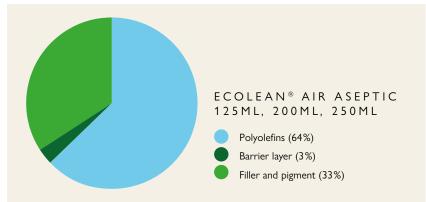
All raw material used are of food grade quality. The packages are free from substances of very high concern (SVHC). The products contains no substances from the REACH Candidate list (of 17.01.2023). The packaging material does not contain any biodegradable materials.

#### Certifications

The Certification to the Standard verifies technical performance, assists manufacturers' fulfilment of legal obligations, and helps provide protection to the consumer. Ecolean production and products are in compliance with relevant legislation.

ISO/FSSC 22000 specifies requirements for a food safety management system where an organisation in the food chain needs to demonstrate its ability to control food safety hazards in order to ensure that food is safe at the time of human consumption.

### MATERIAL COMPOSITION



# ENVIRONMENTAL PRODUCT DECLARATION

### MAIN DATA BASE FOR GENERIC DATA

This EPD's boundary is cradle to grave.

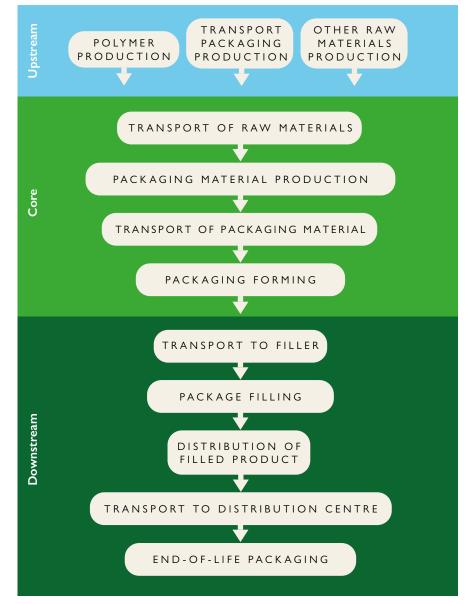
#### Upstream

The upstream processes include all production for raw materials used in the packaging production. The upstream process is identical for all markets analysed.

#### Core

The core processes include transportation of raw materials to the Ecolean site in Helsingborg, Sweden, where the packaging material film is manufactured. The film reels are covered by plastic wrapping and placed on wooden pallets. The film reels are transported by boat and truck from Helsingborg harbour to Karachi harbour, Pakistan. The material is transported by truck to the Ecolean package forming plant in Lahore, Pakistan. Here the film is printed and formed into packages and sterilised before the readyto-fill packages are wound on reels. The core process also includes waste treatment for production waste and impacts due to the production of the electricity and fuels used in the production process.

Amounts of raw materials and energy consumption, as well as transport distances have been taken directly from the production sites of Ecolean, Sweden and Pakistan, in 2021. Other site specific data from the Ecolean sites in Sweden and Pakistan, has been used for the manufacturing of packaging material and the converting process (chemicals and water) and refers to year 2021. Since 2017, Ecolean has sourced renewable hydropower electricity for its production plants in Sweden, and renewable biogas for production heating processes at the Helsingborg plant through a Guarantee of Origin. Since 2020, Ecolean has purchased renewable energy by buying International Renewable Energy Certificates (I-RECs) also for the production site in Pakistan. Database data from the Sphera LCA for experts 2023.1 software has been used for the production of electricity (Swedish electricity from hydropower 14.2 g CO<sub>2</sub>-eq/ kWh and Pakistan electricity, assumed equal to Japanese electricity from wind 16.3 g CO<sub>2</sub>eq/kWh). Chemicals (ink, etc.) are used in minimal amounts. The core process is identical for all markets analysed.



Infographics showing the boundaries and stages in the described LCA process.

#### Downstream

The downstream processes include transport of the ready-to-fill packages to a customer, where the filling of the product takes place. At the customer site (a dairy or beverage producer) the packages enter an Ecolean filling machine for aseptic products. The packages are cut open, filled with the product and sealed in the machine. The impact from the production of the filled product, (e.g. milk, juice, etc.) is not part of the scope for this EPD.

Data for the filling process (the consumption of electricity, steam, chemicals and water) is based on direct measurements, provided by Ecolean (2020). For the production of the energy and chemicals used in the filling process, database data from the Sphera LCA for experts 2023.1 software has been applied.

The downstream processes also include transport from the filling site to a distribution centre and finally packaging end-of-life. The end-of-life scenario for the flexible plastic packages depends on local conditions. The package should be sorted and recycled as plastic packaging when appropriate system is available, or sent for energy recovery depending on local systems. The last option would be landfill. The package can be recycled, used for injection moulding into some plastic details. In line with the PCR, only the transport to the recycling site is taken into consideration.

#### The Pakistan market

For the transport of the packages to Ecolean's customers, 177 km by truck has been applied. This is an estimation which should represent an average for a customer in Pakistan. The Pakistan electricity mix corresponds to a GWP-factor of 556 g  $CO_2$ -eq/kWh. For the transport of the filled packages for distribution, an estimated distance of 150 km was used. The weight of the product (e.g. milk, juice, etc.) was not included.

The mix of incineration, material recycling and landfill for the primary packaging depends upon the market. Due to lack of available data, the mix for Pakistan has been based on global statistics (Ellen MacArthur Foundation). The assumptions made for the end-of-life are 14% incineration, 14% recycling and 72% landfill.

#### Geographic scope

The Upstream and Core processes in this EPD relate to the plants located in Helsingborg, Sweden and Lahore, Pakistan. The Downstream process is calculated for the market of Pakistan.

#### Functional unit

The functional unit for this PCR is 1 packaging product unit. The packages are used for liquid food and are filled in an Ecolean filling machine for aseptic distribution.

#### Cut off criteria

All raw material inputs and outputs larger than 1% have been included.

## ENVIRONMENTAL PERFORMANCE - ECOLEAN® AIR ASEPTIC THE PAKISTAN MARKET

INDICATORS A	Acronyms f	Unit per functional unit (1 package)	Ecolean® Air Aseptic											
			Air Aseptic 125 ml		Air Aseptic 200 ml			Air Aseptic 250 ml						
			Upstream	Core	Downstream	Total	Upstream	Core	Downstream	Total	Upstream	Core	Downstream	Total
Climate Change - total	GWP-total	kg $\rm CO_2$ eq	1.03E-02	3.67E-03	2.56E-03	1.65E-02	1.23E-02	4.43E-03	2.90E-03	1.96E-02	1.33E-02	4.83E-03	3.07E-03	2.12E-02
Climate Change - fossil	GWP-fossil	$kgCO_2eq$	1.03E-02	3.28E-03	2.56E-03	1.61E-02	1.22E-02	3.95E-03	2.90E-03	1.91E-02	1.33E-02	4.30E-03	3.07E-03	2.06E-02
Climate Change - biogenic	GWP-biogenic	kg CO <sub>2</sub> eq	2.57E-04	3.80E-04	1.89E-06	6.39E-04	3.07E-04	4.69E-04	2.14E-06	7.78E-04	3.32E-04	5.21E-04	2.26E-06	8.56E-04
Climate Change - land use and land use change	GWP-luluc	kg $\rm CO_2$ eq	5.74E-08	1.00E-05	1.56E-06	1.17E-05	6.85E-08	1.19E-05	1.84E-06	1.38E-05	7.22E-08	1.29E-05	1.99E-06	1.50E-05
Ozone depletion	ODP	kg CFC-11 eq	4.77E-13	8.14E-14	4.70E-16	5.59E-13	5.68E-13	1.00E-13	5.37E-16	6.69E-13	6.20E-13	1.12E-13	5.71E-16	7.32E-13
Acidification	AP	mole H+ eq	6.81E-05	5.48E-05	1.66E-06	1.24E-04	8.06E-05	6.55E-05	1.81E-06	1.48E-04	8.76E-05	7.10E-05	1.89E-06	1.60E-04
Eutrophication aquatic freshwater	EP-freshwater	kg P eq	3.86E-07	7.38E-08	3.24E-08	4.92E-07	4.58E-07	9.08E-08	3.88E-08	5.88E-07	4.98E-07	1.01E-07	4.21E-08	6.41E-07
Eutrophication aquatic marine	EP-marine	kg N eq	8.33E-06	1.32E-05	4.96E-07	2.21E-05	9.83E-06	1.59E-05	5.32E-07	2.62E-05	1.06E-05	1.72E-05	5.52E-07	2.83E-05
Eutrophication terrestrial	EP-terrestrial	mole N eq	8.65E-05	1.39E-04	5.90E-06	2.31E-04	1.02E-04	1.66E-04	6.39E-06	2.74E-04	1.10E-04	1.80E-04	6.65E-06	2.96E-04
Photochemical ozone formation	POCP	kg NMVOC eq	4.16E-05	4.29E-05	1.43E-06	8.59E-05	4.86E-05	5.24E-05	1.53E-06	1.03E-04	5.20E-05	5.62E-05	1.59E-06	1.10E-04
	ADP-minerals & metals	kg Sb eq	2.46E-08	3.09E-09	3.01E-11	2.77E-08	2.91E-08	3.79E-09	3.32E-11	3.29E-08	3.18E-08	4.19E-09	3.49E-11	3.60E-08
Depletion of abiotic resources - fossil fuels	ADP-fossil	MJ	3.27E-02	2.97E-02	1.49E-02	7.74E-02	3.88E-02	3.55E-02	1.56E-02	8.99E-02	4.19E-02	3.84E-02	1.60E-02	9.63E-02
Water scarcity	WDP	$m^3$ world eq	1.16E-04	1.58E-04	3.21E-04	5.96E-04	1.28E-04	1.89E-04	3.47E-04	6.65E-04	1.29E-04	2.06E-04	3.61E-04	6.95E-04
Use of renewable primary energy excluding renewable primary energy resources used as raw materials	PERE	MJ	8.16E-03	2.39E-02	2.45E-03	3.45E-02	9.63E-03	2.76E-02	2.52E-03	3.98E-02	1.04E-02	2.94E-02	2.56E-03	4.24E-02
Use of renewable primary energy resources used as raw materials	PERM	MJ	0.00E+00	0.00E+00	0.00E+00	0.00E+00	0.00E+00	0.00E+00	0.00E+00	0.00E+00	0.00E+00	0.00E+00	0.00E+00	0.00E+00
Total use of renewable primary energy resources (primary energy and primary energy resources used as raw materials)	PERT	MJ	8.16E-03	2.39E-02	2.45E-03	3.45E-02	9.63E-03	2.76E-02	2.52E-03	3.98E-02	1.04E-02	2.94E-02	2.56E-03	4.24E-02
Use of non-renewable primary energy excluding non-renewable primary energy resources used as raw materials	PENRE	MJ	1.57E-01	4.94E-02	1.49E-02	2.21E-01	1.86E-01	5.97E-02	1.56E-02	2.62E-01	2.02E-01	6.53E-02	1.60E-02	2.83E-01
Use of non-renewable primary energy resources used as raw materials	PENRM	MJ	1.72E-01	0.00E+00	0.00E+00	1.72E-01	2.05E-01	0.00E+00	0.00E+00	2.05E-01	2.22E-01	0.00E+00	0.00E+00	2.22E-01
Total use of non-renewable primary energy resources (primary energy and primary energy resources used as raw materials)	PENRT	MJ	3.29E-01	5.04E-02	1.49E-02	3.94E-01	3.91E-01	6.10E-02	1.56E-02	4.68E-01	4.23E-01	6.67E-02	1.60E-02	5.06E-01
Use of secondary material	SM	kg	0.00E+00	0.00E+00	0.00E+00	0.00E+00	0.00E+00	0.00E+00	0.00E+00	0.00E+00	0.00E+00	0.00E+00	0.00E+00	0.00E+00
Use of renewable secondary fuels	RSF	MJ	0.00E+00	0.00E+00	0.00E+00	0.00E+00	0.00E+00	0.00E+00	0.00E+00	0.00E+00	0.00E+00	0.00E+00	0.00E+00	0.00E+00
Use of non renewable secondary fuels	NRSF	MJ	0.00E+00	0.00E+00	0.00E+00	0.00E+00	0.00E+00	0.00E+00	0.00E+00	0.00E+00	0.00E+00	0.00E+00	0.00E+00	0.00E+00
Net use of fresh water	FW	m³	7.89E-05	3.74E-05	1.25E-05	1.29E-04	9.33E-05	4.50E-05	1.31E-05	1.51E-04	1.02E-04	4.91E-05	1.35E-05	1.64E-04
Hazardous waste disposed	HWD	kg	1.96E-12	7.19E-13	7.10E-13	3.39E-12	2.27E-12	8.55E-13	7.64E-13	3.89E-12	2.41E-12	9.25E-13	7.93E-13	4.12E-12
Non-hazardous waste disposed	NHWD	kg	2.53E-05	1.40E-05	2.37E-03	2.41E-03	2.78E-05	1.67E-05	2.84E-03	2.88E-03	2.82E-05	1.81E-05	3.07E-03	3.12E-03
Radioactive waste disposed	RWD	kg	1.68E-08	5.23E-08	3.28E-07	3.97E-07	2.08E-08	6.18E-08	3.33E-07	4.16E-07	2.12E-08	6.65E-08	3.37E-07	4.25E-07
Components for re-use	CRU	kg	0.00E+00	0.00E+00	0.00E+00	0.00E+00	0.00E+00	0.00E+00	0.00E+00	0.00E+00	0.00E+00	0.00E+00	0.00E+00	0.00E+00
Materials for recycling	MFR	kg	0.00E+00	3.10E-03	0.00E+00	3.10E-03	0.00E+00	3.45E-03	0.00E+00	3.45E-03	0.00E+00	3.65E-03	0.00E+00	3.65E-03
Material for energy recovery	MER	kg	0.00E+00	5.84E-05	0.00E+00	5.84E-05	0.00E+00	5.84E-05	0.00E+00	5.84E-05	0.00E+00	5.84E-05	0.00E+00	5.84E-05
Exported electrical energy	EEE	MJ	0.00E+00	0.00E+00	0.00E+00	0.00E+00	0.00E+00	0.00E+00	0.00E+00	0.00E+00	0.00E+00	0.00E+00	0.00E+00	0.00E+00
Exported thermal energy	EET	MJ	0.00E+00	0.00E+00	0.00E+00	0.00E+00	0.00E+00	0.00E+00	0.00E+00	0.00E+00	0.00E+00	0.00E+00	0.00E+00	0.00E+00

All results in the EPD are written in logarithmic base of ten. Reading example:  $5.2E-03 = 5.2*10^{-3} = 0.0052$ .

# PROGRAMME-RELATED INFORMATION AND VERIFICATION

Product Category Rules (PCR):

PCR 2019:13 Packaging (1.1), UN CPC 36490.

**Product group classification:** UN CPC 36490

**Reference year for data:** 2021

**Geographic scope:** Pakistan

#### The PCR review was conducted by:

The Technical committee of the International  $\mathsf{EPD}^\circledast$  System. Contact via info@environdec.com

Independent verification of the declaration and data, according to ISO 14025:2006: EPD Process Certification (internal)

Third party verifier:

### Dalemarken AB

David Althoff Palm

david@dalemarken.se Approved by the International EPD® System

Procedure for follow-up of data during EPD validity involves third party verifier:
Yes
No

EPDs within the same product category but from different programmes may not be comparable. The environmental impacts of different EPDs can be compared only taking into account all the technical information supporting the declared/functional unit definition as requested by the PCR. The intended use for this EPD is for business to business communication.

# CONTACT INFORMATION

#### EPD owner:

Ecolean AB, PO Box 812, SE-251 08 Helsingborg, Sweden www.ecolean.com

Contact: Anna Palminger, Chief Sustainability Officer, anna.palminger@ecolean.se The EPD owner has the sole ownership, liability and responsibility of the EPD.

#### LCA practitioner:

Ecolean AB, PO Box 812, SE-251 08 Helsingborg, Sweden www.ecolean.com Contact: Anna Palminger, Chief Sustainability Officer, anna.palminger@ecolean.se

ecolean

#### Programme operator:

The International EPD® System EPD International AB, Box 210 60, SE-100 31 Stockholm, Sweden www.environdec.com



#### **References:**

General Programme Instructions of the International EPD® System. Version 3.01, dated 2019-09-18. Packaging UN CPC 36490 2019:13, version 1.1 of 2020-12-17. Reach: EU REACH Regulation (EC) No 1907/2006 LCA report: LCA Report Ecolean Packaging EPD 2023-09-11.



Ecolean AB , Box 812, 251 08 Helsingborg, Sweden. Visiting Address: Landskronavägen 23, Phone: +46(0)10 459 40 00, info@ecolean.se, ecolean.com