# THE INTERNATIONAL EPD® SYSTEM SOUTH KOREA THE INTERNATIONAL EPD SYSTEM

# Environmental Product Declaration

In accordance with ISO 14025:2006 for

# **CARBON & ALLOY STEEL WIRE ROD**

from

# SeAH Changwon Integrated Special Steel

# **SĕAH** css

Programme:	The International EPD <sup>®</sup> System, <u>www.environdec.com</u>
Programme operator:	EPD International AB
EPD registration number:	S-P-11121
Publication date:	2023-12-20
Valid until:	2028-12-20
	An EPD should provide current information and may be updated if conditions change. The stated validity is, therefore, subject to the continued registration and publication at www.environdec.com







THE INTERNATIONAL EPD SYSTEM

## **Programme information**

	The International EPD <sup>®</sup> System
Programme:	EPD International AB Box 210 60 SE-100 31 Stockholm Sweden
	www.environdec.com info@environdec.com

SOUTH KOREA

#### Accountabilities for PCR, LCA and independent, third-party verification

**Product Category Rules (PCR)** 

PCR: BASIC IRON OR STEEL PRODUCTS & SPECIAL STEELS, EXCEPT CONSTRUCTION STEEL PRODUCTS, PCR 2015:03, VERSION 2.1.0 and UN CPC 4112 AND 412

PCR review was conducted by: The Technical Committee of the International EPD® System. Chair: Massimo Marino Contact via info@environdec.com

#### Life Cycle Assessment (LCA)

LCA accountability: Jihee Kim, SMaRTeco, e-mail: jihee@smart-eco.co.kr Jimin Lee, SMaRTeco, e-mail: jimin@smart-eco.co.kr

#### Third-party verification

Independent third-party verification of the declaration and data, according to ISO 14025:2006, via:

⊠ EPD verification by individual verifier

Third-party verifier: Vijay Thakur, Intertek Assuris

Approved by: The International EPD® System Technical Committee, supported by the Secretariat

Procedure for follow-up of data during EPD validity involves third-party verifier:

□ Yes 🖾 No

EPDs within the same product category but from different programmes may not be comparable. EPD owner has the sole ownership, liability, and responsibility for the EPD.







## **Company information**

Owner of the EPD: SeAH Changwon Integrated Special Steel

#### Contact:

Phone: 82-55-269-6114

<u>Address</u>: 147 Jeokhyeon-Ro, Seongsan-Gu, Changwon, Gyeongsangnam-Do, Republic of Korea <u>Contact</u>: Kwon YongDal, sachool@seah.co.kr

#### Description of the organisation

SeAH CSS has founded in 1966 in the city of Changwon, Gyeong-sang South Province of Korea. Since its birth, SeAH CSS has led the growth of the country's special steel sector by producing highgrade steel products and bringing the optimized steel production process to the next level. Our great product portfolio and sophisticated manufacturing techniques allow us to be responsive to rapidly changing market needs and emerging industry trends. We continue to develop innovative solutions of great customer value based on market demand and industry trend.

Stretching over an area of 670,000 square meters, the Changwon Plant produces 1.2 million tons of crude steel annually. The entire manufacturing process has an integrated system, which takes place at a single factory. Changwon Plant produces a wide variety of high- grade special steel of different applications and offers products and services that target specific customer needs with its customized post-treatment services, such as heat treatment and processing. SeAH CSS is the seamless stainless-steel pipes & tubes manufacturer in Korea that uses the integrated steel manufacturing system. The Changwon Plant produces seamless large diameter steel pipes, and this recent addition of the new plant to the company successfully brings the company a step closer to becoming a leading special steel maker in the world.

SeAH CSS is the company in Korea to produce stainless steel round bars and wire rods. With our integrated production system dedicated to high-grade specialty steel, we are able to maintain market-leading positions in multiple product categories in Korea; including stainless steel, tool steel and special alloy. Our goal is to optimize the products to fulfill customers' needs and ensure the stable availability of supply by using our innovative technology.

Our advanced technology and production are based on over 50 years of experience of innovating high-grade special steel products and developing new materials to ultimately promote customers' Value.

Product-related or management system-related certifications ISO 9001, ISO 14001, KS Q 9100(AS 9100) certificates

#### Name and location of production site(s)

147 Jeokhyeon-Ro, Seongsan-Gu, Changwon, Gyeongsangnam-Do, Republic of Korea







## **Product information**

Product name CARBON & ALLOY STEEL WIRE ROD

#### Product identification

JIS(G4051, G4052, G4053, G4801, G4804, G4805, G3507-1, G3509-1 etc.), ASTM A1040, SAE J403, J404, EN10083-2, EN10083-3, EN10084 etc.

#### Product description

Carbon and alloy steel wire rods of widely different dimensions for a range of applications are available. Our highly flexible production facility can meet the needs of orders for multiple products in small lots and can fully incorporate special refining and new steel grades. Based on such versatility and flexibility, our products have demonstrated its applicability in automotive and defense industries. Our quality control scheme is fully compliant with major international standards, incorporating advanced inspection and testing practices including hot-rolled surface defect detection using eddy current testing (ECT), nondestructive testing (NDT) and magnetic particle testing (MPI). Finally, optimized packaging is applied to each stage of the process from handling through transport to delivery to ensure that flawless products reach our customers.

Further information is available on http://www.seahss.co.kr/eng/pr/brochure.jsp

#### Application & Characteristic:

Blot, Nut, Precision machining parts, Shaft etc.

Division		Steels	Applications	Quality
Construction		S20C~S55C	Machine, Bolt/Nut	Surface defect
Carbon CHQ Free cutting	CHQ	SWRCH45F	Bolt/Nut	Surface defect Segregations
	Free cutting	SAE1151 SUM22	Precision machining parts	Machinability
B steels Hardenability Alloy steels Cr-Mo steels	SCR420B AISI51B20	Bolt/Nut *Construction *Automotive etc.	Control chemical composition Product Hardness	
	-	SCR420H SCM415H	Machine parts, Bolt/Nut	Surface defect Hardenability
	Cr-Mo steels	SCM435 SCM440	Machine, Bolt/Nut	Surface defect Decarburization
	Mn steels	SAE1541	Case hardening parts (Shaft)	Surface defect Decarburization
Spring steels		SAE9254	Coil spring of automotive	Inclusion, Decarburization, Surface defect

Figure 1. Types of CARBON & ALLOY STEEL Wire Rod







THE INTERNATIONAL EPD® SYSTEM





Figure 2. Application of CARBON & ALLOY STEEL Wire Rod

#### Manufacturing Process

Carbon steel and alloy steel round bars are available in various dimensions to suit different applications. Our highly flexible production facilities can meet ordering needs for multiple products in small lots and allow full integration of new steel grades. With this versatility and flexibility, our products have proven their applicability in the automotive and defense industries.

Steelmaking processes determine quality based on melt consistency, refining and casting thresholds. The melting facility is equipped with a 60-tonne electric furnace for the production of high-clean quality steel.

Purification can take place outside the furnace using LF, VD and VOD facilities. Casting includes continuous casting and ingot casting.

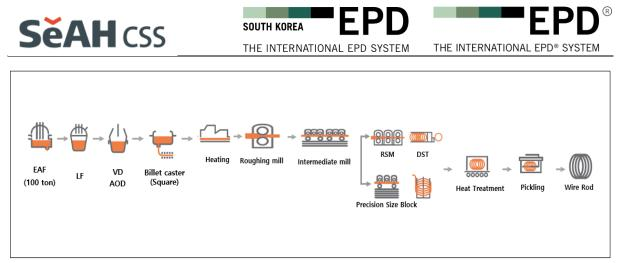
The forging process is a process in which steel ingots produced in the steelmaking process are heated and then placed in a press to create products of various shapes.

Wire rods are produced through continuous rolling process, which consists in three facilities: Roughing Mill — Kocks Mill — and Precision Sizing Block.

The latest RSM enables texture uniformity and precise dimension control of up to 0.1 mm.

Finally, optimized packaging is applied at each stage from handling to transportation and delivery to ensure that the perfect product reaches the customer.

A detailed manufacturing process diagram is shown in Figure 3.





UN CPC code CPC412

Geographical scope South Korea







# LCA information

#### Declared unit

This study was used declared unit for1 ton (1,000 kg) of carbon & alloy steel wire rod

Reference service life Not applicable

#### Time representativeness

Primary on-site data were collected during fiscal year (FY) 2022.

#### Database(s) and LCA software used

Gabi LCA software (Version 10.6.1.35) was used to measure the lifecycle inventory profile and lifecycle impact results. All the background data relevant for modelling were taken from the Gabi professional database (version 2022) with DB extension by Sphera and Ecoinvent database (version 3.8)

#### **Electricity Mix**

The dataset for Korean national grid mix (reference year 2018) in this EPD study has climate change impact - total, 0.69kg CO2/kWh.

#### Description of system boundaries:

The system boundary on the products adapted Cradle to Gate according to PCR section 4.2. The detailed information for manufacturing process from Module A3 is described in the product information above.

#### 1. Upstream process

- a. Steel Scrap collection & processing
- b. Production of raw materials
- c. Transportation of raw/auxiliary materials from the supplier to manufacturing plant

#### 2. Core process

- a. Production of auxiliary materials in the form of solid, liquid or gas (e.g., Argon, Nitrogen, Oxygen, LNG, etc.)
- b. Production of electricity from electricity mix in Korea from Ecoinvent Database
- c. Manufacturing of steel products and co-products
- d. Treatment of process wastes and emissions
- e. Direct emission to the environment

#### System diagram

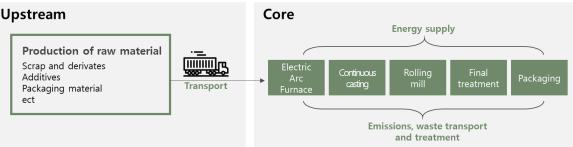


Figure 3 System boundary





#### Excluded life cycle stages

Use and End-of-life stages were not included, since they are out of the scope of the PCR.

#### Cut-Off Rule

In accordance with the PCR criteria, the gross weight/volume of all materials used in the manufacturing process has been included in the LCA, so that at least 99% of the weight of the product unit and environmental impacts is considered.

According to the cutoff rules, small amounts of metals (Zr, W etc.), diesel, and the like have been excluded.

#### Assumptions and Limitations

#### 1) Upstream

a. Steels input

Steel scrap input is divided into purchased scrap and internally recycled scrap. The usage of each scrap is managed through the system at the plant, and the environmental impact of internally recycled scrap is not considered.

b. Transport

The transportation distance of domestic scrap was applied to the actual address of the scrap collecting company and the shortest distance to our plant site. The transportation distance of overseas scrap was applied as the shortest distance from the actual address of the scrap collection company to our factory site. For land transportation, the distance between the business site and the port was applied, and for sea transportation, the distance between the port of the country and Busan port was applied.

The transportation distance was calculated based on the addresses of the companies corresponding to each item. In cases where there are multiple suppliers for a single item, a weighted average was taken based on the amount of goods received to determine the distance. The transportation distance for each item was calculated by multiplying the corresponding distance by the inventory data value, and the sum of these values was indicated as the total in the inventory data.

#### 2) Product stage (A3)

#### a. Waste

In module A3, the manufacturing phase, spills do not include wastes not directly related to production (e.g., packaging materials for raw materials, dust cloths for machine maintenance). The secondary database for waste treatment was classified into household waste and hazardous waste.

#### b. Waste Transportation

The distance from the manufacturing plant to the waste disposal site is set at 30 km taking sitespecific data into account.

#### c. Wastewater

The plant operates an on-site wastewater treatment plant. A total of five wastewater treatment plants are in operation, and in this study, the data of one wastewater treatment plant was created by integrating the data.

#### Allocation Rules

In accordance with the PCR criteria, physical allocation has been applied.

At SeAH CSS, utilities, packaging, and waste data are managed for each unit process. Therefore, physical allocation coefficients were derived based on the total production quantity (mass) and the







product production quantity (mass) for each unit process. The derived allocation coefficients were then applied to the utilities, packaging, and waste for each unit process.







THE INTERNATIONAL EPD SYSTEM

# **Content declaration**

## Product

Product components	Value [kg]	%	Environmental / hazardous properties
Steel	1.00E+03	100%	
Chemical Composition			
Fe	976	97.6%	0
Mn	7	0.07%	0
Cr	7	0.07%	0
С	4	0.04%	0
Others	6	0.06%	0
TOTAL	1,000		0

### Packaging

Packaging is not relevant in case of semi-finished steel products manufacturing & delivery.

### **Recycled material**

Recycled materials come from scrap and derivatives used in the manufacturing process, with a proportion of 87.0% post-consumer (External scrap).







# Results of the environmental performance indicators

The estimated impact results are only relative statements, which do not indicate the endpoints of the impact categories, exceeding threshold values, safety margins and/or risks.

## Impact category indicators

PARAMETER		UNIT	Upstream	Core	TOTAL
	Fossil	kg CO <sub>2</sub> eq.	3.54E+02	8.49E+02	1.20E+03
	Biogenic	kg CO <sub>2</sub> eq.	2.41E+00	1.94E+00	4.36E+00
Global warming potential (GWP)	Land use and land transformation	kg CO₂ eq.	6.33E-01	3.99E-01	1.03E+00
	TOTAL	kg CO <sub>2</sub> eq.	3.57E+02	8.51E+02	1.21E+03
Ozone layer depletion (O	DP)	kg CFC 11 eq.	1.85E-05	6.23E-05	8.08E-05
Acidification potential (AF	?)	mol H⁺ eq.	5.48E+00	3.55E+00	9.02E+00
	Aquatic freshwater	kg P eq.	1.46E-01	4.86E-01	6.32E-01
Eutrophication potential (EP)	Aquatic marine	kg N eq.	6.19E-01	9.55E-01	1.57E+00
(	Aquatic terrestrial	mol N eq.	6.63E+00	1.07E+01	1.74E+01
Photochemical oxidant creation potential (POCP)		kg NMVOC eq.	1.92E+00	2.46E+00	4.38E+00
Abiotic depletion potential (ADP)	Metals and minerals	kg Sb eq.	2.86E-02	4.45E-04	2.91E-02
	Fossil resources	MJ, net calorific value	5.73E+03	1.60E+04	2.17E+04
Water deprivation potential (WDP)		m <sup>3</sup> world eq. deprived	2.02E+02	1.42E+02	3.43E+02

## **Resource use indicators**

PARAMETER		UNIT	Upstream	Core	TOTAL
Primary energy resources – Renewable	Use as energy carrier	MJ, net calorific value	1.09E+03	3.30E+02	1.42E+03
	Used as raw materials	MJ, net calorific value	0.00E+00	0.00E+00	0.00E+00
	TOTAL	MJ, net calorific value	1.09E+03	3.30E+02	1.42E+03
Primary energy resources – Non- renewable	Use as energy carrier	MJ, net calorific value	5.79E+03	1.60E+04	2.18E+04
	Used as raw materials	MJ, net calorific value	0.00E+00	0.00E+00	0.00E+00
	TOTAL	MJ, net calorific value	5.79E+03	1.60E+04	2.18E+04
Secondary material (optional)		kg	1.03E+03	0.00E+00	1.03E+03
Renewable secondary fuels (optional)		MJ, net calorific value	0.00E+00	0.00E+00	0.00E+00
Non-renewable secondary fuels (optional)		MJ, net calorific value	0.00E+00	0.00E+00	0.00E+00
Net use of fresh water (optional)		m <sup>3</sup>	4.72E+00	3.34E+00	8.06E+00







THE INTERNATIONAL EPD SYSTEM

### Waste indicators

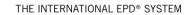
PARAMETER	UNIT	Upstream	Core	TOTAL
Hazardous waste disposed	kg	0.00E+00	0.00E+00	0.00E+00
Non-hazardous waste disposed	kg	0.00E+00	0.00E+00	0.00E+00
Radioactive waste disposed	kg	1.69E-03	3.40E-02	3.57E-02

## Output flow indicators

PARAMETER	UNIT	Upstream	Core	TOTAL
Components for reuse	kg	0.00E+00	0.00E+00	0.00E+00
Material for recycling	kg	0.00E+00	0.00E+00	0.00E+00
Materials for energy recovery	kg	0.00E+00	0.00E+00	0.00E+00
Exported energy, electricity	MJ per energy carrier	0.00E+00	0.00E+00	0.00E+00
Exported energy, thermal	MJ per energy carrier	0.00E+00	0.00E+00	0.00E+00







## References

The International EPD® System, The International EPD® System is a programme for type III environmental declarations, maintaining a system to verify and register EPD® s as well as keeping a library of EPD® s and PCRs in accordance with ISO 14025, www.environdec.com Product Category Rules (PCR): Basic iron or steel products & special steels, except construction steel products 2015:3, version 2.1.0 General Programme Instructions of the International EPD® System. Version 3.01 ISO 14020:2000 Environmental labels and declarations - General principles ISO 14025:2006 Environmental labels and declarations - Type III environmental declarations -Principles and procedures ISO 14040:2006 Environmental management- Life cycle assessment - Principles and framework ISO 14044:2006 Environmental management - Life cycle assessment - Requirements and guidelines Impact assessment methods: Version 2.0 of the default list of indicators

: EN 15804. Version: August 2021.

