EPD[®]

Environmental Product Declaration

In accordance with ISO 14025 and EN 15804 for:


Ready Mixed Concrete

from

Transgulf Readymix Concrete Co. LLC



Programme:	The International EPD® System, www.environdec.com
Programme operator:	EPD International AB
EPD registration number:	S-P-01624
Publication date:	2019-07-01
Valid until:	2024-05-22







Programme information

	The International EPD [®] System
Programme:	EPD International AB Box 210 60 SE-100 31 Stockholm Sweden
	www.environdec.com info@environdec.com
Product category rules (PCP): P	PCR 2012:01 Construction products and construction services, version

Product category rules (PCR): PCR 2012:01 Construction products and construction services, version 2.3 2018-11-15 and PCR 2012:01 Concrete and concrete elements (EN 16757:2017) 2018-11-22

PCR review was conducted by: The Technical Committee of the International EPD® System. Chair: Massimo Marino. Contact via <u>info@environdec.com</u>

Independent third-party verification of the declaration and data, according to ISO 14025:2006:

 \Box EPD process certification \boxtimes EPD verification

Third party verifier: Matthias Schulz, Schulz Sustainability Consulting <u>matthias@schulz-sustainability-consulting.de</u> +49 152 2259 0440

Approved by: The International EPD® System

Procedure for follow-up of data during EPD validity involves third party verifier:

 \Box Yes \boxtimes No

The EPD owner has the sole ownership, liability, and responsibility for the EPD. EPDs within the same product category but from different programmes may not be comparable. EPDs of construction products may not be comparable if they do not comply with EN 15804.





Company information

Owner of the EPD:	Transgulf Readymix Concrete Co. LLC
	P. O. Box 94193
	Dubai TechnoPark, Dubai, UAE
	www.tgrmcc.com
	Assad Atout,
	Phone: +971 48858827,
	E-mail: assad.atout@tgrmcc.com

Description of the organisation:

Transgulf has always been moving through the path of continuous improvement and growth, under the shade of a well structured and professional management systems, utilizing the most recent technologies and best practices within the international standards ISO 9001:2015, ISO 14001:2015 and ISO 45001:2018 integrated into one efficient coherent system, employing an elite committed team that is subject to continuous training. The result was for Transgulf to become well known of its credibility and expertise backed by the production that exceeded 12 million cubic meters of ready mix concrete.

Transgulf Readymix Concrete is GOLD AWARD winner by Dubai Municipality as one of the best performing readymix concrete company in the Emirate of Dubai, CUSTOMER HAPPINESS CHOICE by Dubai Municipality and a CLASS (A) RANKED READYMIX CONCRETE COMPANY by Riyadh Municipality

Name and location of production site: Transgulf Readymix Concrete Co. LLC P.O. Box 94193 Dubai TechnoPark, Dubai, UAE www.tgrmcc.com

Product information

Product name, description and identification:

The products under study in this report serve as the structural material, concrete, as it is used in residential, commercial and public works projects in the emirate of Dubai in the United Arab Emirates.

This EPD report is developed to assess the environmental impacts of several ready-mixed concrete products that satisfy the below specifications and standards:

- UN CPC code 375
- Dubai Municipality Circular 202: Required Combination Types for Durable & Green Reinforced or Prestressed Concrete Elements.
- Dubai Municipality Circular 225: Required Green Cement Combination for Durable and Green Reinforced or Prestressed Concrete Elements
- Dubai Municipality Standards 026:11 Technical Requirements for the Operation of Ready Mixed Concrete Plants
- ASTM C94: Standard Specification for Ready-Mixed Concrete
- ACI 211: Standard Practice for Selecting Proportions for Normal, Heavyweight, and Mass Concrete





- ACI 318: Building Code Requirements for Structural Concrete
- UNSPSC Code 30111500: Ready Mix Concrete
- CSI Master Format Division 03-30-00: Cast-in-Place Concrete

Declared Mix Range						
Product Identification	Description	28-day Compressive Strength (MPa)				
D06409	C40/50	50				
D06535	C50/60	60				
D07375	C50/60	60				
D07571	C50/60	60				
D07570	C50/60	60				
D07573	C50/60	60				
D08491	C50/60	60				
D08672	C70/85	85				
D06889	C50/60	60				
D07988	C50/60	60				

Tabell 1- Declared Mix Range of the 10 products under study

Geographical scope: United Arab Emirates

LCA information

Declared unit: 1m³ of concrete.

Products' Densities						
Product Identification	Density(kg/m3)					
D06409	2,484.0					
D06535	2,495.5					
D07375	2,489.5					
D07571	2,504.0					
D07570	2,508.5					
D07573	2,503.0					
D08491	2,461.0					
D08672	2,501.5					
D06889	2,492.0					
D07988	2,481.0					

Time representativeness:

The collected primary data from Transgulf Readymix Concrete Co. LLC related to their manufacturing process covered the year 2018.

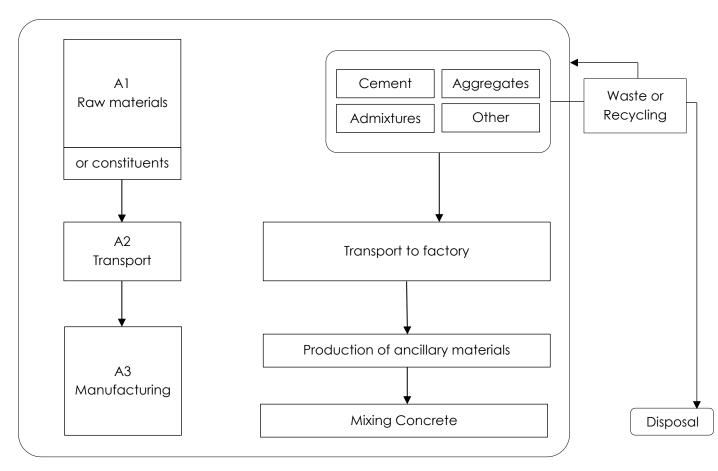
Background LCI data was specific LCI GaBi TS dataset documentation for the software-system and databases (some of which are developed specifically for UAE and available upon demand) and it spanned from the year 2011 till 2018.





Database(s) and LCA software used: GaBi version 8.7.0.18. GaBi 8.7 database, SP 36

System diagram:



Ten products, ready-mixed concrete products, are under study, where their environmental impacts are declared.

Ready-mixed concrete products are defined by mix designs or mixture compositions where each mixture composition defines the cost, impacts and performance of the concrete and ultimately defines its application. There are more than hundreds possible ready-mixed concrete mix designs (products). The mix design must achieve a specified minimum compressive strength at the age of 28days. The compressive strength is affected by the amount of Portland cement, ground granulated blast furnace slag, silica fume, aggregates and admixtures.

The materials are weighed on conveyor belts and then they are dispatched in a mixer in a specific order. After mixing the materials, the freshly mixed concrete is transferred to a truck mixer to be delivered in its plastic state to the client (the construction site).

The variables among the 10 studied products are:





- 28 day compressive strength: 50 MPa Cube, 60 MPa Cube, and 85 MPa cube were
- considered
- Ground Granulated Blastfurnace Slag (GGBS): quantities vary
- Silica Fume: quantities vary
- Admixture: quantities vary
- Aggregates: quantities vary

Description of system boundaries:

Cradle-to-gate

	Building Lifecycle Information															
Product Stage A1- A3		t Pro Si	nstruc ion ocess tage 4-A5		Use Stage B1-B7			End		₋ife Sf -C4	tage	Benefits and Loads Beyond the System Boundary				
Raw Material Supply	Transport	Manufacturing	Transport	Construction & Installation Process	Use	Maintenance	Repair	Replacement	Refurbishment	Operational Energy Use	Operational Water Use	De-construction & Demolition	Transport	Waste Processing	Disposal	Reuse- Recovery- Recycling- potential
A 1	A2	A 3	A4	A5	B1	B2	B 3	B4	B5	B6	B7	C1	C2	C3	C4	D

- **A1 Raw Material Supply-upstream Processes:** Extraction, handling and processing of the materials (including fuels) used in the production of concrete
- **A2 Transportation:** Transportation of these materials from the supplier to the 'gate' of the concrete producer.
- **A3 Manufacturing- core processes:** The energy used to store, move, batch and mix the concrete and operate the facility of the concrete producer. Moreover it includes the water re-used for washing as well as waste processing.

Excluded lifecycle stages:

Life cycle stages A4-A5, B1-B7, C1-C4 and D are excluded from the LCA. The below life cycle processes are excluded from this study as per the governing sub-category PCR section 7.1.7:

- Production, manufacture and construction of capital goods and infrastructure.
- Production and manufacture of production equipment, delivery vehicles and laboratory equipment.
- Personnel- related activities (travel, furniture, office supplies).





- Energy and water use related to company management and sales activities, which may be located either within the factory site or at another location.
- o Water used for curing concrete when it is casted

More information: LCA and EPD Practitioner: Grey Matters Consultancy P.O. Box 283079 Dubai Investments Park, Dubai, UAE +971 48851664 www.greymatters.ws

Grey Mat

Cut-off Criteria:

The cut-off criteria for all the flows considered within the system boundary conform to ISO 14044:2006 4.2.3.3 and 4.3.3.4.

Application for the criteria for exclusions of inputs and outputs were applied as per the below:

- All inputs and outputs to the processes for which data is available were included in the calculation. No core processes were excluded.
- Particular care was taken to include materials and energy flows known to have the potential to cause significant emissions into air, water and soil related to the environmental indicators of the governing PCR (such as Portland cement).

Allocation:

Allocation was made as per the governing PCR and as per ISO 14044 clause 4.3.4. The only product under study is ready-mixed concrete.

The product category rules for this EPD recognize fly ash, silica fume and slag as co-products of iron manufacturing. Hence they carry a small environmental burden (as indicated in the respective GaBi background processes) and additionally take into account the treatment and transportation required to use as a concrete material input.

Limitations:

- This EPD does not report all the environmental impacts due to manufacturing of the product, but rather reports the environmental impacts for those categories with established life cycle assessment based methods to track and report. Unreported environmental impacts include (but are not limited to) factors attributable to human health, land use change and habitat destruction.
- This EPD reports the results of an LCA for "cradle-to-gate" analysis. Thus, declarations themselves are not comparative assertions, defined as an environmental claim regarding the superiority or equivalence of one product versus a competing product that performs the same function. An EPD does not make any statements that the product covered by the EPD is better or worse than any other product.
- o In order to assess the local impacts of product manufacturing, additional analysis is required.
- Life Cycle Impact Assessment results are relative expressions and do not predict impacts on category endpoints, the exceeding of thresholds, safety margins or risks.
- This EPD was created using industry-average data for upstream materials. Variation can result from differences in supplier locations, manufacturing processes, manufacturing efficiency and fuel type used.
- EPDs of concrete mixtures may not be comparable if they do not comply with this standard and data from this EPD. The data cannot be used to compare between concrete mixes, construction products or concrete mixtures used in different concrete products unless the data is integrated





into a comprehensive LCA. For example, precast concrete, concrete masonry units and site cast concrete all have different manufacturing processes whose impacts are attributed to difference LCA stages. This precludes direct comparison between mixtures used in these different products unless all life cycle phases are included.

Data Quality:

This EPD is developed based on foreground LCI data that was provided from the production facility of "Transgulf Readymix Concrete Co. LLC" that is under study. The data provided was for the year 2018.

Upstream material and energy resources that were used were sourced from various industry-average datasets and literature.

Below tables describe each LCI data source that is used for the three modules A1, A2 and A3.

LCI Database for Raw Material -A1-						
Material (unit)	LCI Data Source	Geography	Year			
Portland Cement (kg)	GaBi Process "AE: Cement (CEM I 42.5) Portland cement"	AE	2017			
Slag Cement (kg)	GaBi Process "AE: BF slag incl. grinding"	AE	2017			
Natural Aggregate (kg) <i>fine</i>	GaBi Process "EU-28: Gravel 2/32"	EU	2017			
Crushed Aggregate (kg) <i>fine and coarse</i>	GaBi Process "DE: Crushed Stone 16/32"	DE	2017			
Superplasticizing Admixture (kg)	GaBi Process "DE:Concrete admixtures – Plasticizer and superplasticizer - Deutsche Bauchemie e.V. (DBC) (A1-A3)"	DE	2011			
Batch Water (Kg)	GaBi Process "AE: Desalinated sea water technology mix (Dubai)"	AE	2018			

LCI Database for Transportation –A2-						
Material (unit)	LCI Data Source	Geography	Year			
Transportation by land	GaBi Process "Truck-trailer, Euro 4, 34 - 40t gross weight / 27t payload capacity"	GLO	2017			
Transportation by sea	GaBi Process "Container ship, 27500 dwt payload capacity, ocean going"	GLO	2017			
Diesel and Gasoline (I)	GaBi Process "EU-28: Diesel mix at refinery"	EU	2014			
Heavy Fuel Oil (I)	GaBi Process "EU-28: Heavy fuel oil at refinery (1.0wt.% S)"	EU	2014			

LCI Database for Manufacturing –A3-						
Material (unit)	LCI Data Source	Geography	Year			
Diesel and Gasoline (I)	GaBi Process "EU-28: Diesel mix at refinery"	EU	2014			
UAE Electricity Grid Mix	GaBi Process "AE- Electricity grid mix"	AE	2014			





Water (Kg)	GaBi Process "AE: Desalinated sea water technology mix (Dubai)"	AE	2018
Oil and Lubricants (I)	GaBi Process "EU-28: Lubricants at refinery"	EU	2014
Non-Hazardous Solid Waste (kg)	GaBi Process "DE- Inert matter (Construction waste) on landfill"	DE	2017

Data quality requirements are applied and reported as required in the ISO 14044:2006.

This LCA and resulting EPD were developed using industry average data for upstream materials. Data quality is evaluated on the basis of its technical representativeness, temporal representativeness, geographical representativeness, completeness, and reliability.

The LCI data are assessed on the basis of the six data quality indicators listed below. Each indicator is interpreted with respect to its context and key determining data parameters are discussed to provide clarity as to how the overall quality of each indicator is assessed and stated.

- Technical representativeness
- o Temporal representativeness
- o Geographical representativeness
- o Completeness
- o Precision
- o Consistency

Representativeness:

- Technological coverage is typical or average. Secondary data from databases that were used for this assessment, were technologically comparable to that of primary data.
- The collected primary data from Transgulf Readymix Concrete Co. LLC related to their manufacturing process covered the year 2018. Background LCI data was specific LCI GaBi TS dataset documentation for the software-system and databases (some of which are developed specifically for UAE and available upon demand). The temporal representativeness of the background spans from 2011 to 2018.
- Geographically, the coverage for cement, water, granulated blastfurnace slag as well as readymix concrete plant operations was the United Arab Emirates; other upstream and background processes were based on global average data. For some inputs best available datasets were chosen from EU or even Germany if no UAE datasets were available.

Completeness:

All relevant, precise processes, plus inputs (raw materials, energy and ancillary materials) and outputs (emissions and production volume) were considered and modeled to represent the specified and declared ready-mixed concrete products. The relevant background materials and processes were taken from the Gabi database; LCI databases and modeled in GaBi Professional software. Efforts were made to ensure that all data used was as complete as reasonably possible.

Precision:

The participating company, through measurement and calculation, collected primary data on their annual production of RMC products. For accuracy, the LCA team validated these plant gate-to-gate input and output data.





Consistency:

To ensure consistency, the LCI modeling of the input and output LCI data for the declared products used the same modeling structure across the respective product systems, which consisted of input raw and ancillary material, energy flows, water resource inputs, product and co-products outputs, emissions to air, water and soil, and waste recycling and treatment. The same background LCI datasets from the GaBi LCI database were used across all RMC product systems LCI modeling.

Content declaration

Product

D06409

Materials / chemical substances	[Unit]	approximate%
Cement	Kg	6.0%
Supplementary Cementitious Material	Kg	12.0%
Aggregates	Kg	75.0%
Admixtures	Kg	0.2%
Water	Kg	6.0%

D06535

Materials / chemical substances	[Unit]	approximate%
Cement	Kg	6.0%
Supplementary Cementitious Material	Kg	12.0%
Aggregates	Kg	76.0%
Admixtures	Kg	0.2%
Water	Kg	6.0%


D07375

Materials / chemical substances	[Unit]	approximate%
Cement	Kg	7.0%
Supplementary Cementitious Material	Kg	13.0%
Aggregates	Kg	74.0%
Admixtures	Kg	0.5%
Water	Kg	6.0%

D07571

Materials / chemical substances	[Unit]	approximate%
Cement	Kg	5.0%
Supplementary Cementitious Material	Kg	14.0%
Aggregates	Kg	75.0%
Admixtures	Kg	0.4%
Water	Kg	5.5%





Materials / chemical substances	[Unit]	approximate%
Cement	Kg	5.0%
Supplementary Cementitious Material	Kg	14.0%
Aggregates	Kg	75.0%
Admixtures	Kg	0.4%
Water	Kg	5.5%

[®]EPD[®]

D07573

Materials / chemical substances	[Unit]	approximate%
Cement	Kg	5.0%
Supplementary Cementitious Material	Kg	14.0%
Aggregates	Kg	75.0%
Admixtures	Kg	0.4%
Water	Kg	5.5%

D08491

Materials / chemical substances	[Unit]	approximate%
Cement	Kg	9.0%
Supplementary Cementitious Material	Kg	12.0%
Aggregates	Kg	73.0%
Admixtures	Kg	0.2%
Water	Kg	6.5%

D08672

Materials / chemical substances	[Unit]	approximate%
Cement	Kg	13.0%
Supplementary Cementitious Material	Kg	8.0%
Aggregates	Kg	73.0%
Admixtures	Kg	0.2%
Water	Kg	5.5%

D06889

Materials / chemical substances	[Unit]	approximate%
Cement	Kg	6.0%
Supplementary Cementitious Material	Kg	12.0%
Aggregates	Kg	76.0%
Admixtures	Kg	0.3%
Water	Kg	5.5%







D07988

Materials / chemical substances	[Unit]	approximate%
Cement	Kg	8.5%
Supplementary Cementitious Material	Kg	10.5%
Aggregates	Kg	75.0%
Admixtures	Kg	0.3%
Water	Kg	6%

For construction product EPDs compliant with EN 15804, the content declaration shall list, as a minimum, substances contained in the products that are listed in the "Candidate List of Substances of Very High Concern for Authorization" when their content exceeds the limits for registration with the European Chemicals Agency.

There are no substances contained in the product that are listed in the "Candidate List of Substances of Very High Concern for Authorization" whose content exceeds the limits for registration with the European Chemicals Agency."

Packaging:

The ready-mixed concrete is delivered in its plastic state directly to the construction site. It is loaded from the central mixer into the transit mixers to be dispatched to the client within a period of two hours.

Recycled material:

Provenience of recycled materials (pre-consumer or post-consumer) in the product:

Pre-consumer materials:

- Granulated blastfurnace Slag: the slag from iron producing blastfurnaces that is rapidly quenched in water and then ground into a powder. It is used as a supplementary cementitious material.
- Silica Fume: a byproduct of producing silicon metal or ferrosilicon alloys. It is used as a supplementary cementitious material. Concrete containing **silica fume** can have very high strength and can be very durable.

Post-consumer materials:

- Recycled water used for washing trucks





Environmental performance

Potential environmental impact: D06409

PARAMETER	UNIT	A1	A2	A3	TOTAL A1-A3
Global warming potential (GWP)	kg CO ₂ eq.	2.248E+002	2.156E+001	3.949E+000	2.503E+002
Depletion potential of the stratospheric ozone layer (ODP)	kg CFC 11 eq.	1.932E-007	5.684E-013	3.533E-013	1.932E-007
Acidification potential (AP)	kg SO2 eq.	6.214E-001	1.987E-001	1.587E-002	8.360E-001
Eutrophication potential (EP)	kg PO ₄ ³⁻ eq.	4.993E-002	3.089E-002	3.714E-003	8.453E-002
Photochemical ozone creation potential (POCP)	kg C ₂ H ₄ eq.	4.672E-002	-1.955E- 002	-2.209E- 003	2.496E-002
Abiotic depletion potential – Elements	kg Sb eq.	1.258E-005	1.412E-006	6.567E-007	1.464E-005
Abiotic depletion potential – Fossil resources	MJ, net calorific value	1.607E+003	2.891E+002	1.467E+002	2.043E+003

Potential environmental impact: D06535

PARAMETER	UNIT	A1	A2	A3	TOTAL A1-A3
Global warming potential (GWP)	kg CO2 eq.	2.292E+002	2.180E+001	3.949E+000	2.550E+002
Depletion potential of the stratospheric ozone layer (ODP)	kg CFC 11 eq.	2.006E-007	5.740E-013	3.533E-013	2.006E-007
Acidification potential (AP)	kg SO2 eq.	6.347E-001	2.040E-001	1.587E-002	8.545E-001
Eutrophication potential (EP)	kg PO ₄ ³⁻ eq.	5.099E-002	3.146E-002	3.714E-003	8.617E-002
Photochemical ozone creation potential (POCP)	kg C ₂ H ₄ eq.	4.772E-002	-1.940E- 002	-2.209E- 003	2.611E-002
Abiotic depletion potential – Elements	kg Sb eq.	1.269E-005	1.421E-006	6.567E-007	1.477E-005
Abiotic depletion potential – Fossil resources	MJ, net calorific value	1.641E+003	2.922E+002	1.467E+002	2.080E+003

Potential environmental impact: D07375

PARAMETER	UNIT	A1	A2	A3	TOTAL A1-A3
Global warming potential (GWP)	kg CO ₂ eq.	2.483E+002	2.248E+001	3.949E+000	2.747E+002
Depletion potential of the stratospheric ozone layer (ODP)	kg CFC 11 eq.	2.603E-007	5.852E-013	3.533E-013	2.603E-007
Acidification potential (AP)	kg SO2 eq.	6.983E-001	2.407E-001	1.587E-002	9.549E-001
Eutrophication potential (EP)	kg PO4 ³⁻ eq.	5.618E-002	3.482E-002	3.714E-003	9.472E-002
Photochemical ozone creation potential (POCP)	kg C ₂ H ₄ eq.	5.251E-002	-1.633E- 002	-2.209E- 003	3.398E-002
Abiotic depletion potential – Elements	kg Sb eq.	1.245E-005	1.408E-006	6.567E-007	1.451E-005
Abiotic depletion potential – Fossil resources	MJ, net calorific value	1.802E+003	2.996E+002	1.467E+002	2.249E+003





Potential environmental impact: D07571

PARAMETER	UNIT	A1	A2	A3	TOTAL A1-A3
Global warming potential (GWP)	kg CO ₂ eq.	2.053E+002	2.257E+001	3.949E+000	2.318E+002
Depletion potential of the stratospheric ozone layer (ODP)	kg CFC 11 eq.	2.454E-007	5.895E-013	3.533E-013	2.454E-007
Acidification potential (AP)	kg SO2 eq.	6.618E-001	2.326E-001	1.587E-002	9.103E-001
Eutrophication potential (EP)	kg PO ₄ ³⁻ eq.	5.116E-002	3.425E-002	3.714E-003	8.913E-002
Photochemical ozone creation potential (POCP)	kg C ₂ H ₄ eq.	4.696E-002	-1.749E- 002	-2.209E- 003	2.726E-002
Abiotic depletion potential – Elements	kg Sb eq.	1.259E-005	1.431E-006	6.567E-007	1.468E-005
Abiotic depletion potential – Fossil resources	MJ, net calorific value	1.604E+003	3.013E+002	1.467E+002	2.052E+003

Potential environmental impact: D07570

PARAMETER	UNIT	A1	A2	A3	TOTAL A1-A3
Global warming potential (GWP)	kg CO ₂ eq.	2.052E+002	2.271E+001	3.949E+000	2.319E+002
Depletion potential of the stratospheric ozone layer (ODP)	kg CFC 11 eq.	2.454E-007	5.933E-013	3.533E-013	2.454E-007
Acidification potential (AP)	kg SO2 eq.	6.616E-001	2.332E-001	1.587E-002	9.106E-001
Eutrophication potential (EP)	kg PO ₄ ³⁻ eq.	5.103E-002	3.439E-002	3.714E-003	8.913E-002
Photochemical ozone creation potential (POCP)	kg C ₂ H ₄ eq.	4.692E-002	-1.770E- 002	-2.209E- 003	2.701E-002
Abiotic depletion potential – Elements	kg Sb eq.	1.276E-005	1.441E-006	6.567E-007	1.486E-005
Abiotic depletion potential – Fossil resources	MJ, net calorific value	1.602E+003	3.031E+002	1.467E+002	2.052E+003

Potential environmental impact: D07573

PARAMETER	UNIT	A1	A2	A3	TOTAL A1-A3
Global warming potential (GWP)	kg CO2 eq.	2.034E+002	2.257E+001	3.949E+000	2.299E+002
Depletion potential of the stratospheric ozone layer (ODP)	kg CFC 11 eq.	2.452E-007	5.895E-013	3.533E-013	2.452E-007
Acidification potential (AP)	kg SO2 eq.	6.595E-001	2.326E-001	1.587E-002	9.079E-001
Eutrophication potential (EP)	kg PO ₄ ³⁻ eq.	5.024E-002	3.425E-002	3.714E-003	8.820E-002
Photochemical ozone creation potential (POCP)	kg C ₂ H ₄ eq.	4.674E-002	-1.749E- 002	-2.209E- 003	2.704E-002
Abiotic depletion potential – Elements	kg Sb eq.	1.247E-005	1.431E-006	6.567E-007	1.456E-005
Abiotic depletion potential – Fossil resources	MJ, net calorific value	1.576E+003	3.013E+002	1.467E+002	2.024E+003





Potential environmental impact: D08491

PARAMETER	UNIT	A1	A2	A3	TOTAL A1-A3
Global warming potential (GWP)	kg CO ₂ eq.	2.993E+002	2.176E+001	3.949E+000	3.250E+002
Depletion potential of the stratospheric ozone layer (ODP)	kg CFC 11 eq.	2.601E-007	5.653E-013	3.533E-013	2.601E-007
Acidification potential (AP)	kg SO2 eq.	6.914E-001	2.378E-001	1.587E-002	9.450E-001
Eutrophication potential (EP)	kg PO4 ³⁻ eq.	5.938E-002	3.408E-002	3.714E-003	9.718E-002
Photochemical ozone creation potential (POCP)	kg C ₂ H ₄ eq.	5.700E-002	-1.522E- 002	-2.209E- 003	3.957E-002
Abiotic depletion potential – Elements	kg Sb eq.	1.156E-005	1.354E-006	6.567E-007	1.357E-005
Abiotic depletion potential – Fossil resources	MJ, net calorific value	1.971E+003	2.897E+002	1.467E+002	2.407E+003

Potential environmental impact: D08672

PARAMETER	UNIT	A1	A2	A3	TOTAL A1-A3
Global warming potential (GWP)	kg CO ₂ eq.	4.084E+002	2.523E+001	3.949E+000	4.376E+002
Depletion potential of the stratospheric ozone layer (ODP)	kg CFC 11 eq.	3.860E-007	6.444E-013	3.533E-013	3.860E-007
Acidification potential (AP)	kg SO2 eq.	6.969E-001	3.241E-001	1.587E-002	1.037E+000
Eutrophication potential (EP)	kg PO ₄ ³⁻ eq.	6.778E-002	4.329E-002	3.714E-003	1.148E-001
Photochemical ozone creation potential (POCP)	kg C ₂ H ₄ eq.	6.781E-002	-1.176E- 002	-2.209E- 003	5.384E-002
Abiotic depletion potential – Elements	kg Sb eq.	1.247E-005	1.477E-006	6.567E-007	1.460E-005
Abiotic depletion potential – Fossil resources	MJ, net calorific value	2.402E+003	3.330E+002	1.467E+002	2.881E+003

Potential environmental impact: D06889

PARAMETER	UNIT	A1	A2	A3	TOTAL A1-A3
Global warming potential (GWP)	kg CO2 eq.	2.314E+002	2.175E+001	3.949E+000	2.571E+002
Depletion potential of the stratospheric ozone layer (ODP)	kg CFC 11 eq.	2.010E-007	5.728E-013	3.533E-013	2.010E-007
Acidification potential (AP)	kg SO2 eq.	6.374E-001	2.038E-001	1.587E-002	8.570E-001
Eutrophication potential (EP)	kg PO43- eq.	5.209E-002	3.142E-002	3.714E-003	8.722E-002
Photochemical ozone creation potential (POCP)	kg C ₂ H ₄ eq.	4.798E-002	-1.933E- 002	-2.209E- 003	2.644E-002
Abiotic depletion potential – Elements	kg Sb eq.	1.280E-005	1.418E-006	6.567E-007	1.488E-005
Abiotic depletion potential – Fossil resources	MJ, net calorific value	1.674E+003	2.915E+002	1.467E+002	2.112E+003





Potential environmental impact: D07988

PARAMETER	UNIT	A1	A2	A3	TOTAL A1-A3
Global warming potential (GWP)	kg CO2 eq.	2.993E+002	2.176E+001	3.949E+000	3.250E+002
Depletion potential of the stratospheric ozone layer (ODP)	kg CFC 11 eq.	2.601E-007	5.653E-013	3.533E-013	2.601E-007
Acidification potential (AP)	kg SO ₂ eq.	6.914E-001	2.378E-001	1.587E-002	9.450E-001
Eutrophication potential (EP)	kg PO4 ³⁻ eq.	5.938E-002	3.408E-002	3.714E-003	9.718E-002
Photochemical ozone creation potential (POCP)	kg C ₂ H ₄ eq.	5.700E-002	-1.522E- 002	-2.209E- 003	3.957E-002
Abiotic depletion potential – Elements	kg Sb eq.	1.156E-005	1.354E-006	6.567E-007	1.357E-005
Abiotic depletion potential – Fossil resources	MJ, net calorific value	1.971E+003	2.897E+002	1.467E+002	2.407E+003

Use of resources: D06409

PARAMETER	र	UNIT	A1	A2	A3	TOTAL A1-A3
	Use as energy carrier	MJ, net calorific value	1.135E+00 2	1.328E+00 1	6.490E+00 0	1.333E+00 2
energy resources –	Used as raw materials	MJ, net calorific value	0	0	0	0
Renewable	TOTAL	MJ, net calorific value	1.135E+00 2	1.328E+00 1	6.490E+00 0	1.333E+00 2
Primary	Use as energy carrier	MJ, net calorific value	1.667E+00 3	2.901E+00 2	1.471E+00 2	2.104E+00 3
energy resources – Non-	Used as raw materials	MJ, net calorific value	0	0	0	0
renewable	TOTAL	MJ, net calorific value	1.667E+00 3	2.901E+00 2	1.471E+00 2	2.104E+00 3
Secondary m	aterial	kg	290	0	0	290
Renewable s	econdary fuels	MJ, net calorific value	0	0	0	0
Non-renewab	le secondary fuels	MJ, net calorific value	0	0	0	0
Net use of fre	esh water	m ³	2.953E-001	2.451E-002	1.026E-002	3.301E-001

PARAMETEI	R	UNIT	A1	A2	A3	TOTAL A1-A3
Primary	Use as energy carrier	MJ, net calorific value	1.145E+00 2	1.335E+00 1	6.490E+00 0	1.344E+00 2
energy resources –	Used as raw materials	MJ, net calorific value	0	0	0	0
Renewable	TOTAL	MJ, net calorific value	1.145E+00 2	1.335E+00 1	6.490E+00 0	1.344E+00 2





Primary carrie energy resources – Non- renewable	Use as energy carrier	MJ, net calorific value	1.701E+00 3	2.932E+00 2	1.471E+00 2	2.141E+00 3
	Used as raw materials	MJ, net calorific value	0	0	0	0
	TOTAL	MJ, net calorific value	1.701E+00 3	2.932E+00 2	1.471E+00 2	2.141E+00 3
Secondary m	aterial	kg	297	0	0	297
Renewable se	econdary fuels	MJ, net calorific value	0	0	0	0
Non-renewab	le secondary fuels	MJ, net calorific value	0	0	0	0
Net use of fresh water		m ³	3.029E-001	2.463E-002	1.026E-002	3.378E-001
11						

Use of resources: D07375

PARAMETER	र	UNIT	A1	A2	A3	TOTAL A1-A3
Primary Use as energ	Use as energy carrier	MJ, net calorific value	1.122E+00 2	1.292E+00 1	6.490E+00 0	1.316E+00 2
energy resources –	Used as raw materials	MJ, net calorific value	0	0	0	0
Renewable	TOTAL	MJ, net calorific value	1.122E+00 2	1.292E+00 1	6.490E+00 0	1.316E+00 2
Primary	Use as energy carrier	MJ, net calorific value	1.862E+00 3	3.006E+00 2	1.471E+00 2	2.310E+00 3
energy resources – Non-	Used as raw materials	MJ, net calorific value	0	0	0	0
renewable	TOTAL	MJ, net calorific value	1.862E+00 3	3.006E+00 2	1.471E+00 2	2.310E+00 3
Secondary m	aterial	kg	335	0	0	335
Renewable se	econdary fuels	MJ, net calorific value	0	0	0	0
Non-renewab	le secondary fuels	MJ, net calorific value	0	0	0	0
Net use of fre	sh water	m ³	3.477E-001	2.386E-002	1.026E-002	3.819E-001

PARAMETER	२	UNIT	A1	A2	A3	TOTAL A1-A3
	Use as energy carrier	MJ, net calorific value	1.137E+00 2	1.322E+00 1	6.490E+00 0	1.334E+00 2
energy resources –	Used as raw materials	MJ, net calorific value	0	0	0	0
Renewable	TOTAL	MJ, net calorific value	1.137E+00 2	1.322E+00 1	6.490E+00 0	1.334E+00 2
Primary	Use as energy carrier	MJ, net calorific value	1.665E+00 3	3.023E+00 2	1.471E+00 2	2.114E+00 3
energy resources –	Used as raw materials	MJ, net calorific value	0	0	0	0





Non- renewable	TOTAL	MJ, net calorific value	1.665E+00 3	3.023E+00 2	1.471E+00 2	2.114E+00 3
Secondary ma	aterial	kg	343	0	0	343
Renewable se	econdary fuels	MJ, net calorific value	0	0	0	0
Non-renewab	le secondary fuels	MJ, net calorific value	0	0	0	0
Net use of fre	sh water	m ³	3.320E-001	2.441E-002	1.026E-002	3.666E-001

Use of resources: D07570

PARAMETER		UNIT	A1	A2	A3	TOTAL A1-A3
	Use as energy carrier	MJ, net calorific value	1.152E+00 2	1.333E+00 1	6.490E+00 0	1.350E+00 2
energy resources –	Used as raw materials	MJ, net calorific value	0	0	0	0
Renewable	TOTAL	MJ, net calorific value	1.152E+00 2	1.333E+00 1	6.490E+00 0	1.350E+00 2
Primary Use as energy carrier		MJ, net calorific value	1.663E+00 3	3.042E+00 2	1.471E+00 2	2.114E+00 3
energy resources – Non-	Used as raw materials	MJ, net calorific value	0	0	0	0
renewable	TOTAL	MJ, net calorific value	1.663E+00 3	3.042E+00 2	1.471E+00 2	2.114E+00 3
Secondary m	aterial	kg	343	0	0	343
Renewable secondary fuels		MJ, net calorific value	0	0	0	0
Non-renewable secondary fuels		MJ, net calorific value	0	0	0	0
Net use of fre	esh water	m ³	3.326E-001	2.460E-002	1.026E-002	3.675E-001

PARAMETER	R	UNIT	A1	A2	A3	TOTAL A1-A3
Primary energy resources – Renewable	•••	MJ, net calorific value	1.125E+00 2	1.322E+00 1	6.490E+00 0	1.322E+00 2
		MJ, net calorific value	0	0	0	0
	MJ, net calorific value	1.125E+00 2	1.322E+00 1	6.490E+00 0	1.322E+00 2	
Primary Use as en carrier	Use as energy carrier	MJ, net calorific value	1.635E+00 3	3.023E+00 2	1.471E+00 2	2.085E+00 3
energy resources – Non-	Used as raw materials	MJ, net calorific value	0	0	0	0
renewable	TOTAL	MJ, net calorific value	1.635E+00 3	3.023E+00 2	1.471E+00 2	2.085E+00 3
Secondary material		kg	343	0	0	343
Renewable secondary fuels		MJ, net calorific value	0	0	0	0

TRANSGULF READYMIX



Non-renewable secondary fuels		MJ, net calorific value	0	0	0	0			
Net use of fre	esh water	m ³	3.263E-001	2.441E-002	1.026E-002	3.609E-001			
Use of resources: D08491									
PARAMETER	र	UNIT	A1	A2	A3	TOTAL A1-A3			
Primary	Use as energy carrier	MJ, net calorific value	1.042E+00 2	1.237E+00 1	6.490E+00 0	1.230E+00 2			
energy resources –	Used as raw materials	MJ, net calorific value	0	0	0	0			
Renewable	Renewable		1.042E+00 2	1.237E+00 1	6.490E+00 0	1.230E+00 2			
Primary	Use as energy carrier	MJ, net calorific value	2.026E+00 3	2.907E+00 2	1.471E+00 2	2.464E+00 3			
energy resources – Non-	Used as raw materials	MJ, net calorific value	0	0	0	0			
renewable	TOTAL	MJ, net calorific value	2.026E+00 3	2.907E+00 2	1.471E+00 2	2.464E+00 3			
Secondary m	aterial	kg	285	0	0	285			
Renewable secondary fuels		MJ, net calorific value	0	0	0	0			
Non-renewable secondary fuels		MJ, net calorific value	0	0	0	0			
Net use of fre	esh water	m ³	3.439E-001	2.285E-002	1.026E-002	3.770E-001			
Use of reso	Jse of resources: D08672								

PARAMETER		UNIT	A1	A2	A3	TOTAL A1-A3
	Use as energy carrier	MJ, net calorific value	1.127E+00 2	1.299E+00 1	6.490E+00 0	1.322E+00 2
energy resources –	Used as raw materials	MJ, net calorific value	0	0	0	0
Renewable	TOTAL	MJ, net calorific value	1.127E+00 2	1.299E+00 1	6.490E+00 0	1.322E+00 2
Use as energy Primary carrier	MJ, net calorific value	2.460E+00 3	3.341E+00 2	1.471E+00 2	2.941E+00 3	
energy resources – Non-	Used as raw materials	MJ, net calorific value	0	0	0	0
renewable	TOTAL	MJ, net calorific value	2.460E+00 3	3.341E+00 2	1.471E+00 2	2.941E+00 3
Secondary m	aterial	kg	208	0	0	208
Renewable se	econdary fuels	MJ, net calorific value	0	0	0	0
Non-renewable secondary fuels		MJ, net calorific value	0	0	0	0
Net use of fre	sh water	m ³	4.427E-001	2.401E-002	1.026E-002	4.770E-001





Use of resources: D06889

PARAMETER		UNIT	A1	A2	A3	TOTAL A1-A3
	Use as energy carrier	MJ, net calorific value	1.157E+00 2	1.331E+00 1	6.490E+00 0	1.355E+00 2
energy resources –	Used as raw materials	MJ, net calorific value	0	0	0	0
Renewable	TOTAL	MJ, net calorific value	1.157E+00 2	1.331E+00 1	6.490E+00 0	1.355E+00 2
Primary	Use as energyPrimarycarrier	MJ, net calorific value	1.736E+00 3	2.925E+00 2	1.471E+00 2	2.175E+00 3
energy resources – Non-	Used as raw materials	MJ, net calorific value	0	0	0	0
renewable	TOTAL	MJ, net calorific value	1.736E+00 3	2.925E+00 2	1.471E+00 2	2.175E+00 3
Secondary m	aterial	kg	297	0	0	297
Renewable se	econdary fuels	MJ, net calorific value	0	0	0	0
Non-renewable secondary fuels		MJ, net calorific value	0	0	0	0
Net use of fre	sh water	m ³	3.094E-001	2.457E-002	1.026E-002	3.442E-001

PARAMETER		UNIT	A1	A2	A3	TOTAL A1-A3
Primary	Use as energy carrier	MJ, net calorific value	1.042E+00 2	1.237E+00 1	6.490E+00 0	1.230E+00 2
energy resources –	Used as raw materials	MJ, net calorific value	0	0	0	0
Renewable	TOTAL	MJ, net calorific value	1.042E+00 2	1.237E+00 1	6.490E+00 0	1.230E+00 2
Use as energy Primary carrier	MJ, net calorific value	2.026E+00 3	2.907E+00 2	1.471E+00 2	2.464E+00 3	
energy resources – Non-	Used as raw materials	MJ, net calorific value	0	0	0	0
renewable	TOTAL	MJ, net calorific value	2.026E+00 3	2.907E+00 2	1.471E+00 2	2.464E+00 3
Secondary m	aterial	kg	260	0	0	260
Renewable secondary fuels		MJ, net calorific value	0	0	0	0
Non-renewable secondary fuels		MJ, net calorific value	0	0	0	0
Net use of fre	esh water	m ³	3.439E-001	2.285E-002	1.026E-002	3.770E-001





Waste production and output flows

Waste production: D06409

PARAMETER	UNIT	A1	A2	A3	TOTAL A1-A3
Hazardous waste disposed	kg	5.214E-003	1.377E-005	6.738E-006	5.235E-003
Non-hazardous waste disposed	kg	1.405E+001	2.026E-002	1.801E-001	1.425E+001
Radioactive waste disposed	kg	2.369E-002	3.881E-004	1.716E-004	2.425E-002
Waste production: D06535					
PARAMETER	UNIT	A1	A2	A3	TOTAL A1-A3
Hazardous waste disposed	kg	5.735E-003	1.383E-005	6.738E-006	5.756E-003
Non-hazardous waste disposed	kg	1.386E+001	2.036E-002	1.801E-001	1.406E+001
Radioactive waste disposed	kg	2.397E-002	3.919E-004	1.716E-004	2.453E-002
Waste production: D07375					
PARAMETER	UNIT	A1	A2	A3	TOTAL A1-A3
Hazardous waste disposed	kg	9.462E-003	1.334E-005	6.738E-006	9.482E-003
Non-hazardous waste disposed	kg	1.452E+001	1.974E-002	1.801E-001	1.472E+001
Radioactive waste disposed	kg	2.405E-002	3.993E-004	1.716E-004	2.462E-002
Waste production: D07571					
PARAMETER	UNIT	A1	A2	A3	TOTAL A1-A3
Hazardous waste disposed	kg	8.941E-003	1.367E-005	6.738E-006	8.962E-003
Non-hazardous waste disposed	kg	1.484E+001	2.020E-002	1.801E-001	1.504E+001
Radioactive waste disposed	kg	2.439E-002	4.024E-004	1.716E-004	2.496E-002
Waste production: D07570					
PARAMETER	UNIT	A1	A2	A3	TOTAL A1-A3
Hazardous waste disposed	kg	8.420E-003	1.378E-005	6.738E-006	8.441E-003
Non-hazardous waste disposed	kg	1.380E+001	2.035E-002	1.801E-001	1.400E+001
Radioactive waste disposed	kg	2.458E-002	4.049E-004	1.716E-004	2.516E-002
Waste production: D07573					
PARAMETER	UNIT	A1	A2	A3	TOTAL A1-A3
Hazardous waste disposed	kg	6.256E-003	1.367E-005	6.738E-006	6.276E-003
Non-hazardous waste disposed	kg	1.483E+001	2.019E-002	1.801E-001	1.503E+001
Radioactive waste disposed	kg	2.366E-002	4.023E-004	1.716E-004	2.424E-002
Waste production: D08491					
PARAMETER	UNIT	A1	A2	A3	TOTAL A1-A3
Hazardous waste disposed	kg	7.900E-003	1.277E-005	6.738E-006	7.919E-003

TRANSGULF READYMIX



Non-hazardous waste disposedkg1.859E+0011.891E-0021.801E-0011.879E+001Radioactive waste disposedkg2.213E-0023.857E-0041.716E-0042.269E-002Waste production: D08672A3TOTAL A1-A3Hazardous waste disposedkg6.778E-0031.331E-0056.738E-0066.798E-003Non-hazardous waste disposedkg1.574E+0011.991E-0021.801E-0011.594E+001Radioactive waste disposedkg2.339E-0024.394E-0041.716E-0042.400E-002Waste production: D068898.941E-0031.380E-0056.738E-0068.962E-003Non-hazardous waste disposedkg8.941E-0031.380E-0056.738E-0068.962E-003Non-hazardous waste disposedkg1.386E+0012.031E-0021.801E-0011.406E+001Radioactive waste disposedkg2.477E-0023.911E-0041.716E-0042.533E-002Waste production: D079883.911E-0041.716E-0042.533E-002Waste production: D079883.911E-0041.716E-0042.533E-002PARAMETERUNITA1A2A3TOTAL A1-A3Hazardous waste disposedkg7.900E-0031.277E-0056.738E-0067.919E-003Non-hazardous waste disposedkg7.900E-0031.277E-0056.738E-0067.919E-003Non-hazardous wasteLun1.859E+0011.891E-0021.801E-0011.879						
Waste production: D08672Nn Non-Construction: D08672PARAMETERUNITA1A2A3TOTAL A1-A3Hazardous waste disposedkg6.778E-0031.331E-0056.738E-0066.798E-003Non-hazardous waste disposedkg1.574E+0011.991E-0021.801E-0011.594E+001Radioactive waste disposedkg2.339E-0024.394E-0041.716E-0042.400E-002Waste production: D06889PARAMETERUNITA1A2A3TOTAL A1-A3Hazardous waste disposedkg8.941E-0031.380E-0056.738E-0068.962E-003Non-hazardous waste disposedkg1.386E+0012.031E-0021.801E-0011.406E+001disposedkg2.477E-0023.911E-0041.716E-0042.533E-002Waste production: D07988PARAMETERUNITA1A2A3TOTAL A1-A3Hazardous waste disposedkg7.900E-0031.277E-0056.738E-0067.919E-003Non-hazardous waste disposedkg7.900E-0031.277E-0056.738E-0067.919E-003Non-hazardous waste disposedkg7.900E-0031.277E-0056.738E-0067.919E-003Non-hazardous waste disposedkg7.900E-0031.277E-0056.738E-0067.919E-003Non-hazardous waste disposedkg7.900E-0031.277E-0056.738E-0067.919E-003Non-hazardous waste disposedkg7.900E-0031.277E-0056.738E-0067.919E-003		kg	1.859E+001	1.891E-002	1.801E-001	1.879E+001
PARAMETERUNITA1A2A3TOTAL A1-A3Hazardous waste disposedkg6.778E-0031.331E-0056.738E-0066.798E-003Non-hazardous waste disposedkg1.574E+0011.991E-0021.801E-0011.594E+001Radioactive waste disposedkg2.339E-0024.394E-0041.716E-0042.400E-002Waste production: D06889PARAMETERUNITA1A2A3TOTAL A1-A3Hazardous waste disposedkg8.941E-0031.380E-0056.738E-0068.962E-003Non-hazardous waste disposedkg1.386E+0012.031E-0021.801E-0011.406E+001disposedkg2.477E-0023.911E-0041.716E-0042.533E-002Waste production: D07988PARAMETERUNITA1A2A3TOTAL A1-A3Hazardous waste disposedkg7.900E-0031.277E-0056.738E-0067.919E-003Non-bazardous waste disposedkg7.900E-0031.277E-0056.738E-0067.919E-003Non-bazardous waste disposedkg7.900E-0031.277E-0056.738E-0067.919E-003Non-bazardous waste disposedkg7.900E-0031.277E-0056.738E-0067.919E-003Non-bazardous waste disposedkg7.900E-0031.277E-0056.738E-0067.919E-003Non-bazardous waste disposedkg7.900E-0031.277E-0056.738E-0067.919E-003Non-bazardous waste1.859E+0011.891E-0021.801E-0011.879E+001 <td>Radioactive waste disposed</td> <td>kg</td> <td>2.213E-002</td> <td>3.857E-004</td> <td>1.716E-004</td> <td>2.269E-002</td>	Radioactive waste disposed	kg	2.213E-002	3.857E-004	1.716E-004	2.269E-002
Hazardous waste disposed kg 6.778E-003 1.331E-005 6.738E-006 6.798E-003 Non-hazardous waste disposed kg 1.574E+001 1.991E-002 1.801E-001 1.594E+001 Radioactive waste disposed kg 2.339E-002 4.394E-004 1.716E-004 2.400E-002 Waste production: D06889 W V V V V PARAMETER UNIT A1 A2 A3 TOTAL A1-A3 Hazardous waste disposed kg 8.941E-003 1.380E-005 6.738E-006 8.962E-003 Non-hazardous waste disposed kg 1.386E+001 2.031E-002 1.801E-001 1.406E+001 disposed kg 2.477E-002 3.911E-004 1.716E-004 2.533E-002 Waste production: D07988 kg 2.477E-002 3.911E-004 1.716E-004 2.533E-002 PARAMETER UNIT A1 A2 A3 TOTAL A1-A3 Hazardous waste disposed kg 7.900E-003 1.277E-005 6.738E-006 7.919E-003 Non-bazardous w	Waste production: D08672					
Non-hazardous waste disposedkg1.574E+0011.991E-0021.801E-0011.594E+001Radioactive waste disposed kgkg2.339E-0024.394E-0041.716E-0042.400E-002Waste production: D06889PARAMETERUNITA1A2A3TOTAL A1-A3Hazardous waste disposed kgkg8.941E-0031.380E-0056.738E-0068.962E-003Non-hazardous waste disposed 	PARAMETER	UNIT	A1	A2	A3	TOTAL A1-A3
Non-Inductional MatterkgkgRadioactive waste disposedkg2.339E-0024.394E-0041.716E-0042.400E-002Waste production: D06889PARAMETERUNITA1A2A3TOTAL A1-A3Hazardous waste disposedkg8.941E-0031.380E-0056.738E-0068.962E-003Non-hazardous wastekg1.386E+0012.031E-0021.801E-0011.406E+001disposedkg2.477E-0023.911E-0041.716E-0042.533E-002Waste production: D07988PARAMETERUNITA1A2A3TOTAL A1-A3Hazardous waste disposedkg7.900E-0031.277E-0056.738E-0067.919E-003Non-hazardous waste disposedkg1.859E+0011.891E-0021.801E-0011.879E+001	Hazardous waste disposed	kg	6.778E-003	1.331E-005	6.738E-006	6.798E-003
National of the function is possedkgkgAWaste production: D06889PARAMETERUNITA1A2A3TOTAL A1-A3Hazardous waste disposedkg8.941E-0031.380E-0056.738E-0068.962E-003Non-hazardous waste disposedkg1.386E+0012.031E-0021.801E-0011.406E+001Radioactive waste disposedkg2.477E-0023.911E-0041.716E-0042.533E-002Waste production: D07988PARAMETERUNITA1A2A3TOTAL A1-A3Hazardous waste disposedkg7.900E-0031.277E-0056.738E-0067.919E-003Non-bazardous waste1.859E+0011.891E-0021.801E-0011.879E+001		kg	1.574E+001	1.991E-002	1.801E-001	1.594E+001
PARAMETERUNITA1A2A3TOTAL A1-A3Hazardous waste disposedkg8.941E-0031.380E-0056.738E-0068.962E-003Non-hazardous waste disposedkg1.386E+0012.031E-0021.801E-0011.406E+001Radioactive waste disposedkg2.477E-0023.911E-0041.716E-0042.533E-002Waste production: D07988UNITA1A2A3TOTAL A1-A3Hazardous waste disposedkg7.900E-0031.277E-0056.738E-0067.919E-003Non-bazardous waste1.859E+0011.891E-0021.801E-0011.879E+001	Radioactive waste disposed	kg	2.339E-002	4.394E-004	1.716E-004	2.400E-002
Hazardous waste disposed kg 8.941E-003 1.380E-005 6.738E-006 8.962E-003 Non-hazardous waste disposed kg 1.386E+001 2.031E-002 1.801E-001 1.406E+001 Radioactive waste disposed kg 2.477E-002 3.911E-004 1.716E-004 2.533E-002 Waste production: D07988 UNIT A1 A2 A3 TOTAL A1-A3 Hazardous waste disposed kg 7.900E-003 1.277E-005 6.738E-006 7.919E-003	Waste production: D06889					
Non-hazardous waste disposedkg1.386E+0012.031E-0021.801E-0011.406E+001Radioactive waste disposedkg2.477E-0023.911E-0041.716E-0042.533E-002Waste production: D07988PARAMETERUNITA1A2A3TOTAL A1-A3Hazardous waste disposedkg7.900E-0031.277E-0056.738E-0067.919E-003Non-bazardous waste1.859E+0011.891E-0021.801E-0011.879E+001	PARAMETER	UNIT	A1	A2	A3	TOTAL A1-A3
Non-Inductions wastekgNon-InductionsNon-InductionsNon-InductionsRadioactive waste disposedkg2.477E-0023.911E-0041.716E-0042.533E-002Waste production: D07988UNITA1A2A3TOTAL A1-A3Hazardous waste disposedkg7.900E-0031.277E-0056.738E-0067.919E-003Non-bazardous waste1.859E+0011.891E-0021.801E-0011.879E+001	Hazardous waste disposed	kg	8.941E-003	1.380E-005	6.738E-006	8.962E-003
Waste production: D07988UNITA1A2A3TOTAL A1-A3Hazardous waste disposedkg7.900E-0031.277E-0056.738E-0067.919E-003Non-bazardous waste1.859E+0011.891E-0021.801E-0011.879E+001		kg	1.386E+001	2.031E-002	1.801E-001	1.406E+001
PARAMETER UNIT A1 A2 A3 TOTAL A1-A3 Hazardous waste disposed kg 7.900E-003 1.277E-005 6.738E-006 7.919E-003 Non-bazardous waste 1.859E+001 1.891E-002 1.801E-001 1.879E+001	Radioactive waste disposed	kg	2.477E-002	3.911E-004	1.716E-004	2.533E-002
Hazardous waste disposed kg 7.900E-003 1.277E-005 6.738E-006 7.919E-003 Non-bazardous waste 1.859E+001 1.891E-002 1.801E-001 1.879E+001	Waste production: D07988					
Non-bazardous waste 1.859E+001 1.891E-002 1.801E-001 1.879E+001	PARAMETER	UNIT	A1	A2	A3	TOTAL A1-A3
Non-hazardous waste 1.859E+001 1.891E-002 1.801E-001 1.879E+001	Hazardous waste disposed	kg	7.900E-003	1.277E-005	6.738E-006	7.919E-003
disposed Kg		kg	1.859E+001	1.891E-002	1.801E-001	1.879E+001
Radioactive waste disposed kg 2.213E-002 3.857E-004 1.716E-004 2.269E-002	Radioactive waste disposed	kg	2.213E-002	3.857E-004	1.716E-004	2.269E-002

Output flows: D06409

•					
PARAMETER	UNIT	A1	A2	A3	TOTAL A1-A3
Components for reuse	kg	0	0	0	0
Material for recycling	kg	0	0	0	0
Materials for energy recovery	kg	0	0	0	0
Exported energy, electricity	MJ	0	0	0	0
Exported energy, thermal	MJ	0	0	0	0
Output flows: D06535					
PARAMETER	UNIT	A1	A2	A3	TOTAL A1-A3
Components for reuse	kg	0	0	0	0
Material for recycling	kg	0	0	0	0
Materials for energy recovery	kg	0	0	0	0
Exported energy, electricity	MJ	0	0	0	0
Exported energy, thermal	MJ	0	0	0	0
Output flows: D07375					
PARAMETER	UNIT	A1	A2	A3	TOTAL A1-A3
Components for reuse	kg	0	0	0	0
Material for recycling	kg	0	0	0	0
Materials for energy recovery	kg	0	0	0	0

TRANSGULF READYMIX



			-	-	-
Exported energy, electricity	MJ	0	0	0	0
Exported energy, thermal	MJ	0	0	0	0
Output flows: D07571					
PARAMETER	UNIT	A1	A2	A3	TOTAL A1-A3
Components for reuse	kg	0	0	0	0
Material for recycling	kg	0	0	0	0
Materials for energy recovery	kg	0	0	0	0
Exported energy, electricity	MJ	0	0	0	0
Exported energy, thermal	MJ	0	0	0	0
Output flows: D07570					
PARAMETER	UNIT	A1	A2	A3	TOTAL A1-A3
Components for reuse	kg	0	0	0	0
Material for recycling	kg	0	0	0	0
Materials for energy recovery	kg	0	0	0	0
Exported energy, electricity	MJ	0	0	0	0
Exported energy, thermal	MJ	0	0	0	0
Output flows: D07573					
PARAMETER	UNIT	A1	A2	A3	TOTAL A1-A3
Components for reuse	kg	0	0	0	0
Material for recycling	kg	0	0	0	0
Materials for energy recovery	kg	0	0	0	0
Exported energy, electricity	MJ	0	0	0	0
Exported energy, thermal	MJ	0	0	0	0
Output flows: D08491					
PARAMETER	UNIT	A1	A2	A3	TOTAL A1-A3
Components for reuse	kg	0	0	0	0
Material for recycling	kg	0	0	0	0
Materials for energy recovery	kg	0	0	0	0
Exported energy, electricity	MJ	0	0	0	0
Exported energy, thermal	MJ	0	0	0	0
Output flows: D08672					
PARAMETER	UNIT	A1	A2	A3	TOTAL A1-A3
Components for reuse	kg	0	0	0	0
Material for recycling	kg	0	0	0	0
Materials for energy recovery	kg	0	0	0	0
Exported energy, electricity	MJ	0	0	0	0
Exported energy, thermal	MJ	0	0	0	0
Output flows: D06889					
PARAMETER	UNIT	A1	A2	A3	TOTAL A1-A3
Components for reuse	kg	0	0	0	0
Material for recycling	kg	0	0	0	0



Materials for energy recovery	kg	0	0	0	0			
Exported energy, electricity	MJ	0	0	0	0			
Exported energy, thermal	MJ	0	0	0	0			
Output flows: D07988								
PARAMETER	UNIT	A1	A2	A3	TOTAL A1-A3			
Components for reuse	kg	0	0	0	0			
Material for recycling	kg	0	0	0	0			
Materials for energy recovery	kg	0	0	0	0			
Exported energy, electricity	MJ	0	0	0	0			
Exported energy, thermal	MJ	0	0	0	0			





References

- General Programme Instructions of the International EPD[®] System. Version 3.0.
- Underlying LCA report
- o PCR 2012:01 Construction products and construction services, Version 2.3
- o PCR 2012:01-Sub-PCR-G Concrete and concrete elements (EN 16757:2017) 2018-11-22
- EN 15804:2012 Sustainability of construction works Environmental product declarations –
 Core rules for the product category of construction products.
- EN 16757:2017 Sustainability of construction works- Environmental product declarations Product Category Rules for concrete and concrete elements.
- ISO 21930: 2007 Building construction Sustainability in building construction Environmental declaration of building products.
- ISO 14025: 2006 Environmental labeling and declarations Type III environmental declarations - Principles and procedures.
- ISO 14044: 2006 Environmental management Life cycle assessment Requirements and guidelines.
- ISO 14040: 2006 Environmental management Life cycle assessment Principles and framework.
- ACI 211.1: Standard Practice for Selecting Proportions for Normal, Heavyweight, and Mass Concrete
- o ACI 318: 2008 Building Code Requirements for Structural Concrete.
- o ASTM C94: Standard Specification for Ready-Mixed Concrete.
- GaBi TS dataset documentation for the software-system and databases, LBP, University of Stuttgart and thinkstep, Leinfelden-Echterdingen, 2018 (<u>http://documentation.gabi-</u> software.com/)



www.environdec.com