



ECO PLATFORM VERIFIED

Environmental Product Declaration

In accordance with ISO 14025:2006 and EN 15804:2012+A2:2019/AC:2021 for:

High Performance



Programme

The International EPD® System, www.environdec.com

EPD registered through the fully aligned regional hub

EPD Southeast Asia, https://www.epd-southeastasia.com/

Programme operator

EPD International AB

Regional Hub

EPD Southeast Asia

EPD registration number

S-P-05867

Publication date

2023-09-25

Revision date

2023-12-06

Valid until

2028-08-08

An EPD should provide current information and may be updated if conditions change. The stated validity is therefore subject to the continued registration and publication at www.environdec.com



PT Kayu Lapis Indonesia

Desa Mororejo, Kaliwungu, Kendal, Jawa Tengah 51372 - Indonesia

TABLE OF CONTENTS

General information | p.1

Programme information

Company information | p.2

- 2 Owner of the EPD
- Contact
- Description of the organisation
- 2 Product-related or management system-related certifications
- Name and location of production site(s)

Product information | p.2

- Product name
- 2 Product identification
- **Product description**
- UN CPC code
- Geographical scope

LCA information | p.3

- Functional unit / declared unit
- Reference service life
- 3 Time representativeness
- 3 Database(s) and LCA software used
- 3 Description of system boundaries
- 3 System Diagram
- More information
- **Key Assumptions and Limitations**
- Cut-off rules
- **Data Quality**
- Allocation
- LCA Scenarios and Additional Technical Information
- 5 Modules declared, geographical scope, share of specific data (in GWP-GHG results) and data variation (in GWP-GHG results):

Content Information p.6

Results of the environmental performance indicators | p.6

- Mandatory impact category indicators according to EN 15804:2012+A2:2019
- 7 Potential environmental impact – additional environmental information according to EN 15804:2012+A2:2019
- Additional mandatory and voluntary impact category indicators
- Resource use indicators
- Waste indicators
- Output flow indicators

Interpretation of results | p.8

Additional environmental information | p.8

Additional social and economic information | p.8

Additional impact information | p.9

- Potential environmental impact-environmental informationaccordingtoEN15804:2012+A1:2013
- Additional mandatory and voluntary impact category indicators

Contact information | p.9

- Owner of the EPD
- LCA Practitioner
- Programme operator

References p.10

Programme information

Programme	The International EPD ® System EPD registered through the fully aligned regio EPD Southeast Asia	nal hub:
	EPD International AB Box 210 60, SE-100 31 Stockholm, Sweden EPD Southeast Asia	Website www.environdec.com www.epd-southeastasia.com
Address:	Kencana Tower Level M, Business Park Kebon Jeruk Jl. Raya Meruya Ilir No. 89, Jakarta Barat 11620, Indonesia	Email info@environdec.com

Accountabilities for PCR, LCA and independent, third-party verification

Product category rules (PCR):

CEN standard EN 15804 serves as the Core Product Category Rules (PCR)

GENERAL INFORMATION

Product Category Rules (PCR): Product Category Rules (PCR) of Construction Products (PCR 2019:14 Version 1.2.5), c-PCR-006 Wood and Wood-Based Products for use in construction (EN 16485) and UN CPC 314

PCR review was conducted by:

The Technical Committee of the International EPD® System.

Review chair:

Hüdai Kara from Metsims Sustainability Consulting.

The review panel may be contacted via the Secretariat www.environdec.com/contact.

Life Cycle Assessment (LCA)

LCA accountability: PT Life Cycle Indonesia

Third-party verification

Independent third-party verification of the declaration and data, according to ISO 14025:2006, via: ☑ EPD verification by individual verifier

Third party verifier:

Hüdai Kara, Phd, Metsims Sustainability Consulting, www.metsims.com

Approved by:

The International EPD® System

Procedure for follow-up of data during EPD validity involves third party verifier:

☐ Yes ☑ No

The EPD owner has the sole ownership, liability, and responsibility for the EPD.

EPDs within the same product category but registered in different EPD programmes, or not compliant with EN 15804, may not be comparable. For two EPDs to be comparable, they must be based on the same PCR (including the same version number) or be based on fully-aligned PCRs or versions of PCRs; cover products with identical functions, technical performances and use (e.g. identical declared/functional units); have equivalent system boundaries and descriptions of data; apply equivalent data quality requirements, methods of data collection, and allocation methods; apply identical cut-off rules and impact assessment methods (including the same version of characterisation factors); have equivalent content declarations; and be valid at the time of comparison. For further information about comparability, see EN 15804 and ISO 14025.



COMPANY INFORMATION

Owner of the EPD

PT Kayu Lapis Indonesia

Email

marketing@pt-kli.com

Description of the organisation

Kayu Lapis Indonesia (KLI) founded in 1978 is an integrated timber company that applies the highest standards and constant innovation to surpass market requirements while maximizing yield to promote superior value for money, nature sustainability, and people empowerment.

With decades of existence in Indonesian timber industry, KLI continues to place itself at the forefront by fulfilling its threefold commitment toward nature, toward quality, and toward society.

Kayu Lapis Indonesia's product line includes various types of plywood, solid and engineered wooden flooring, solid and engineered timber moulding products including decking, door frame, finger joint laminated (FJL) wood components, glued laminated timber (GLULAM), and decorative wooden wall panel / cladding.

Product-related or management system-related certifications

- CARB Standard Phase 2 ASTM D 5582-14, Certificate no. TPC 6/CARB-ATCM/M001-HWPW001
- EPA Standard, ASTM D 5582-14, Certificate no. TPC 6/ EPA-TSCA/M001-HWPW001
- EPA ULEF Standard, Certificate no. TPC 6/EPA-TSCA-ULEF/M001-HWPW001
- ULEF CARB Standard, Certificate no. EO N-23-160
- JAS Standard 2018, Certificate no. MALQ / P 01-LF / 005, MALQ / P 02 / 005, MALQ / P 04-LF / 005, MALQ / P 02-LF
- CE Marking Standard, Certificate no. 2812-CPR-0129
- UKCA Marking Standard, Certificate no. 1224-CPR-1217
- COC FSC Standard, Licence code of FSC-C007486 and Certificate code of SA-COC-013224
- SVLK, Certificate no. No.0001/MHI-VLK and No.0012/ MHI-VLK
- ISO 9001 2015, Certificate no. QMS/006



Name and location of production site(s)

Desa Mororejo, Kaliwungu, Kendal, Jawa Tengah 51372 - Indonesia

PRODUCT INFORMATION

Product name Product description

Plywood

Product identification

UN CPC 314

Plywood products from Kayu Lapis Indonesia are comprised of High-Performance Plywood and Multi-Purpose Interior Plywood. All panels are offered in a variety of wood species, grading, widths, lengths, thicknesses, and surface treatments, making it suitable for various types of industries and applications

The provided data represents the weighted average environmental performance of various specifications of the high-performance plywood products, taking into account the total production of KLI's wood products over a one-year period within the study timeframe. The plywood product specifications as listed below.

High-Performance Plywood

High grade hardwood plywood made from FSC-certified wood with optimum performance classification, fully compliant for use in all construction applications. It meets the highest standards of quality, durability and environmental responsibility. It is ideal for applications that require strength, stability and resistance to harsh

Table 1 presents the main characteristics of the high-performance plywood, while Illustration 1 has a visualisation of the product.

Table 1. Product Specification of High-Performance Plywood

Thickness (mm)		3.6 mm - 25.0 mm				
Dimensions Width		3 - 5 feet				
(feet)	Length	6 - 10 feet				
Number of layers		3 - 13 plies				
Density		500 - 650 kg/m3				
Moisture Cont	ent (%)	- 14 %				
Formaldehyde Emission Standard		Phenol Formaldehyde that complies with EN 13986, CARB2, US EPA and JAS standard				
Product Standard		UKCA, CE Marking, EN 13986 2004+A1:2015, IHPA and General use certification for JAS				
Forestry certif	ication	CoC FSC STD 40.004 v.3.1 & FSC STD 50.001 v.2.1				

UN CPC code

UN CPC 314 - Boards and panels

Geographical scope:

Manufactured in Indonesia, supplied to United Kingdom, United States, and many other countries.





LCA INFORMATION





Functional unit / declared unit

1 m³ of plywood

Reference service life

If installed properly and moisture exposure is low or moderate, the service life of the plywood board is 100 years at minimum

Time representativeness

Specific data for the manufacturing collected from 2022-01-01 to 2022-12-31. The 10-year age requirement for generic data has been met.

Database(s) and LCA software used

Generic data for upstream and downstream processes use Ecoinvent 3.8 and USLCI database and modelled by using SimaPro Developer software version 9.3.0.3. No datasets older than 10 years were used.

Description of system boundaries

The system boundary was chosen based on the goal and scope of the study and in accordance with EN 15804:2012+A2:2019, i.e. "cradle-to-gate" with the end of life stage as well as benefits and loads beyond the system boundary (module A1-A3, C1-C4, D). The processes below are included in the product system to be studied:

Upstream (A1-A2)

- a. Production of raw materials (i.e., log and veneer)
- b. Production of auxiliary materials (e.g., Chemicals, Diesel, etc.)
- c. Production of packaging (e.g., Plastic, Strapping Band, etc.)
- d. Production of electricity
- e. Transportation of raw/auxiliary materials from the supplier to the manufacturing plant

- a. Log & Block Processing: Log cutting, block cleaning (debarker & manual), block centre point, block stripping.
- b. Veneer Processing: Winding, stacking, cutting, roll & continuous dryer, bonding, back composer, separating, repairing, veneer setting.
- c. Plywood Processing: Glue mixing, hot & cold compression, plywood repairing, sanding, cutting, catcher smelting, caulking, packing.
- d. Storing and Loading
- e. Waste treatment (used scraped, used saw blade,
- Hazardous and non-hazardous waste sold to the third party
- Direct emission to the environment

Downstream (A4, C1-C4, D)

- a. Transport to customer
- b. Deconstruction & Demolition
- c. Transport to waste processing unit
- d. Waste processing including waste treatment process by a registered third party for hazardous waste
- Reuse/Recovery/Recycling of the end of life of the products

System diagram

SYSTEM BOUNDARY - PT KAYU LAPIS INDONESIA Cradle-to-Gate with modules C1-C4 and module D for Plywood FU = 1 Cubic meter of plywood product **Production Stage** Construction & Usage Stage Use Stage EoL Stage A2 А3 A4-A5 B1-B7 (i.e., glue plant, generating set, Production of Raw Materials (Wood) Production of Plywood Auxiliary Log & Block Processing Plywood Processing -Glue Mixing and Melting Veneer Processing Materials (Glue, -Log cutting -Block cleaning (debarker & -Stacking -Cold & hot forging etc.) -Cutting -Plywood repair -Roll & Cont Demolition (C1) -Block Midpoin of Raw/ Production of Transport (C2) -Block stripping -Cutting Recycling Waste Processing (C3) packaging (Cardboard, -Back composer -Catcher refining Materials Disposal (C4) plastic, etc) -Repair -Packing -Setting Venee Production of Electricity (Industrial Estate) Direct Emission to Extraction of

More information

Relevant websites for more information regarding the process in manufacturing: http://pt-kli.com/



Key Assumptions and Limitations

- Production process of materials in upstream process taken from Ecoinvent database reflects average or generic production and therefore does not correspond to actual suppliers.
- Land use change emissions in module A3 were considered immaterial. The plant is in an industrial zone which was established in 1977 (more than 46
- Energy consumption and emissions from the transportation process (suppliers to manufacturing plant or from manufacturing plant to downstream process including transport to waste processing) are modelled using data available in the Ecoinvent database by considering the type of transportation used and the transport distance.
- Emission to air is only measured on boiler, generator, hotpress machine and drying machine, where the sampling is conducted semi-annually.

Cut-off rules

In case of insufficient input data or data gaps for a unit process, the cut-off criteria shall be 1 % of renewable and non-renewable primary energy usage and 1 % of the total mass input of that unit process. The total of neglected input flows per module, e.g. per module A1-A4, C1-C4 and module D shall be a maximum of 5 % of energy usage and mass. In this study, all data in the product system is included. If there is missing specific data, generic data from the database or literature was used.

Data Quality

- Time related coverage: specific data were collected from 2022-01-01 to 2022-12-31, and generic data are representative of the year 2022.
- Geographic coverage: specific data were collected from area under study, i.e., Central Java, Indonesia. Generic data were collected from global average
- Technological coverage: specific data were collected from current wood making process under study. Generic data from global average with technology aspects were similar with what described in the process under study, but merits improvement as processes were not modelled with specific data.
- Data quality for both specific and generic data were sufficient to conduct life cycle assessment in accordance with the defined goal and scope.

Allocation

Mass allocation was applied in accordance with EN 15804:2012+A2:2019. Allocation was applied to allocate the electricity used in the manufacturing process. For the end-of-life of waste generated in the manufacturing process, polluter pays principle are applied for each type of waste. This means that KLI will carry the full environmental impact until the end-of-waste state is reached.

In the wood product system, utilizing wood scrap in the production process is considered environmentally beneficial as it can reduce the impact of virgin wood cutting and prevent the negative consequences of poorly managed wood scrap. To allocate the benefits and burdens of the recycling procedure, two types of recycling processes are utilized - open and closed loop recycling. Open loop recycling involves recycling materials into a new product or when material properties change, while closed loop recycling involves recycling products to produce the same type of product or when material properties remain unchanged. Open loop recycling is commonly used for wood recycling, where wood waste is formed into new raw material.

The impacts assigned to the credit or burden that comes from module D are calculated by adding impact connected to secondary wood production into particleboard (beyond system boundary) and subtracting the impacts resulting from primary wood production as wood chips. The difference between 100% primary wood production and 100% secondary wood production is the result of the module D.

The benefit beyond system boundary (module D) is a credit estimation resulted from the system because in real-life there is a trans-continent boundary of the market in USA, United Kingdom, Philippine and South Korea and producers in Indonesia which do not share the recycled material market. The assessed products are exported to USA, United Kingdom, Philippines and South Korea. Therefore, the recovery rate for recycling is adjusted to the rate in each country, i.e., 17.14% in USA, 88.89% in United Kingdom, 26.50% in Philippines and 33% in South Korea. The unrecyled wood scrap is considered as material losses that will go to another disposal scenario to landfill.

LCA Scenarios and Additional Technical Information

- Electricity grid in module A3 was based on Ecoinvent database for Indonesia that was modified to represent JAMALI (Java-Madura-Bali) electricity network. The composition of electricity mixed for JAMALI and the amount of electricity losses were adjusted based on Statistic from Directorate General of Electricity (2019) which is highly reliant on coal (66%), gas fired (27.5%), hydropower (4%), geothermal (2%), and diesel (<1%). The climate impact of the electricity is 1.2 kg CO2 eq./kWh.
- The 'Resource depletion water' (RDW) indicator requires water scarcity data for the production areas, and these were modelled using the specific watershed scarcity data for Kendal, West Java, i.e., 19.2 m3/m3 for the characterisation factor.
- Log wood and veneer is sent to KLI in solid form from the supplier in Indonesia. Therefore, the global Ecoinvent database is modified by using available Indonesia Ecoinvent databases, i.e. for input water, coal, electricity and wastewater.
- Transportation using truck in Indonesia use EURO3 to represent the current condition. Meanwhile in the distributed countries, EURO5 is used as a standard emission.
- Transportation in US were estimated based on US statistic for average rigid truck travelled 276.68 kilometres a day (2020).
- Transportation in United Kingdom were estimated based on UK statistic for average truck travelled 71 kilometres a day (2021).
- Transportation in Philippine were estimated based on Philippine statistic for average truck travelled 71 kilometres a day (2019).

- Transportation in South Korea were estimated based on statistic for average truck travelled 51.5 kilometres a day (2015).
- Amount of electricity used for the demolition process is modelled using the Ecoinvent database for global data, i.e 0.02 kWh/m3 wood.
- Amount of supporting material and electricity consumption for waste processing is modelled using the Ecoinvent database for global data on processing and chipping wood scrap, i.e 2.04E-06 kg lubricating oil/kg wood and 0.02 kWh/kg wood. Electricity is modelled using the Ecoinvent database for each country.
- Electricity was modelled using Ecoinvent database for Indonesia, USA, United Kingdom, Philippine and South Korea.
- The wood recycling rate in the USA is 17.14% according to the US Environment Protection Agency (2018). Average recycling rate for wood is 88.89% in the United Kingdom according to the Community Wood Recycling (2020). Average recycling rate for wood is 26.50% in the Philippine according to UNEP (2017). South korea have the recycling rate of 33% according to Korea Research Institute (2020).
- The wood energy recovery rate in the USA is 15.70% according to the US Environment Protection Agency (2018). Average energy recovery rate for wood is 10.62% in the United Kingdom according to the Europe Union (2018). Average energy recovery rate for wood is 0% in the Philippine according to World Bank Group (2018) because it is not a high income country. South korea have the recycling rate of 25% according to World Bank Group (2018).








Modules declared, geographical scope, share of specific data (in GWP-GHG results) and data variation (in GWP-GHG results):

		Product stage		Construction	process stage		Use stage					End of life stage			Resource recovery stage		
	Raw material supply	Transport	Manufactur- ing	Transport	Construction installation	Use	Maintenance	Repair	Replacement	Refurbish- ment	Operational energy use	Operational water use	De- construction demolition	Transport	Waste processing	Disposal	Reuse- Recovery- Recycling- potential
Module	A1	A2	A3	A4	A5	B1	B2	В3	B4	B5	B6	В7	C1	C2	C3	C4	D
Modules declared	Х	Х	Х	ND	ND	ND	ND	ND	ND	ND	ND	ND	Х	Х	Х	Х	Х
Geography	GLO	GLO	ID	-	-	-	-	-		-	-	-	GLO	GLO	GLO	GLO	GLO
Specific data used		>90%		-	-	-	-	-	-	-	-	-	-	-	-	-	-
Variation – products		<10%		-	-	-	-	-	-	-	-	-	-	-	-	-	-
Variation – sites		Not Relevant		-	-	-	-	-	-	-	-	-	-	-	-	-	-







CONTENT INFORMATION

Product components	Weight, kg	Post-consumer material, weight-%	Biogenic material, weight-% and kg C/kg
Timber	608.92	0%	100%, 1.44 kg C/kg
Phenolic resin adhesive	26.60	0%	-
Wheat Flour	2.39	0%	100%, 1.61 kg C/kg
Hardener	5.11	0%	-
TOTAL	643.02		

Packaging materials	Weight, kg	Weight-% (versus the product)	Weight biogenic carbon, kg C/kg		
Wood	38.23	6.7%	1.38 kg C/kg		
Plastic	1.81	0.3%	-		
Steel	1.12	0.2%	-		
Paper Board	0.38	0.1%	1.71 kg C/kg		
TOTAL	41.54				



RESULTS OF THE ENVIRONMENTAL PERFORMANCE INDICATORS

Mandatory impact category indicators according to EN 15804:2012+A2:2019

			Results per 1 i	m³ of plywood			
Indicator	Unit	A1-A3	C1	C2	С3	C4	D
GWP-fossil	kg CO₂ eq.	7.78E+02	1.06E-02	1.19E+01	1.06E-02	3.11E+01	2.21E+02
GWP- biogenic	kg CO₂ eq.	-2.19E+03	2.50E-05	3.21E-03	2.24E+03	1.03E-01	5.41E-01
GWP-luluc	kg CO₂ eq.	1.83E+00	4.87E-06	1.92E-04	4.88E-06	4.50E-04	1.64E-01
GWP-total	kg CO₂ eq.	-1.40E+03	1.06E-02	1.19E+01	2.24E+03	3.12E+01	2.22E+02
ODP	kg CFC 11 eq.	7.32E-05	4.70E-10	2.69E-06	4.72E-10	7.08E-06	2.96E-05
AP	mol H⁺ eq.	1.35E+01	4.94E-05	4.19E-02	4.95E-05	1.13E-01	3.37E+00
EP- freshwater	kg P eq.	8.02E-02	7.80E-07	2.75E-05	7.80E-07	7.26E-05	4.75E-03
EP-marine	kg N eq.	5.54E+00	7.21E-06	1.32E-02	7.21E-06	3.62E-02	8.32E-01
EP- terrestrial	mol N eq.	6.02E+01	8.19E-05	1.46E-01	8.19E-05	3.99E-01	9.42E+00
POCP	kg NMVOC eq.	1.48E+01	2.25E-05	3.94E-02	2.25E-05	1.07E-01	2.62E+00
ADP- minerals & metals	kg Sb eq.	3.28E-04	1.72E-08	9.78E-07	1.72E-08	2.59E-06	1.87E-04
ADP-fossil	MJ	1.20E+04	1.71E-01	1.66E+02	1.71E-01	4.34E+02	3.40E+03
WDP	m³	2.10E+03	1.44E-03	6.03E-02	1.44E-03	2.58E-01	1.68E+02

Acronyms

- **GWP-fossil**: Global Warming Potential fossil fuels
- GWP-biogenic : Global Warming Potential biogenic
- **GWP-luluc**: Global Warming Potential land use and land use change
- ODP: Depletion potential of the stratospheric ozone layer
- AP: Acidification potential, Accumulated Exceedance

- **EP-freshwater**: Eutrophication potential, fraction of nutrients reaching freshwater end compartment
- potential, fraction of nutrients reaching marine end compartment
- **EP-terrestrial**: Eutrophication potential, Accumulated Exceedance
- **POCP**: Formation potential of tropospheric ozone

- **ADP-minerals&metals**: Abiotic depletion potential for non-fossil resources
- **ADP-fossil**: Abiotic depletion for fossil resources potential
- **WDP**: Water (user) deprivation potential, deprivation-weighted water consumption



^{*} Disclaimer: The results of this environmental impact indicator shall be used with care as the uncertainties of these results are high or as there is limited experience with the indicator.

KAYU LAPIS INDONESIA

Potential environmental impact - additional environmental information according to EN 15804:2012+A2:2019

	Results per 1 m³ of plywood										
Indicator	Unit	A1-A3	C1	C2	С3	C4	D				
PM	Disease incidence	4.10E-04	1.59E-10	7.30E-07	1.60E-10	1.94E-06	1.79E-05				
IRP	kBq U235 eq.	1.34E+01	1.50E-03	7.09E-01	1.50E-03	1.84E+00	1.08E+01				
ETP-fw	CTUe	1.20E+04	1.34E-01	7.29E+01	1.34E-01	1.92E+02	4.06E+03				
HTP-c	CTUh	9.70E-07	2.34E-12	9.28E-10	2.35E-12	2.48E-09	1.83E-06				
HTP-nc	CTUh	9.60E-05	6.79E-11	9.65E-08	6.79E-11	2.56E-07	2.92E-06				
SQP	dimensionless	9.46E+05	3.68E-02	8.76E-01	3.68E-02	2.90E+00	1.23E+04				

Acronyms

- **PM**: Particulate Matter emissions
- **IRP**: Ionizing radiation human health
- **ETP-fw**: Eco-toxicity freshwater
- HTP-c: Human toxicity cancer effects
- HTP-nc: Human toxicity noncancer effects
- **SQP**: Land use related impacts / soil quality

Additional mandatory and voluntary impact category indicators according to IPCC 2013 GWP 100a (incl CO2 Uptake)

	Results per 1 m³ of plywood										
Indicator Unit A1-A3 C1 C2 C3 C4 D											
GWP-GHG	kg CO2 eq.	-1.43E+03	1.05E-02	9.46E+00	2.24E+03	2.48E+01	2.18E+02				

Resource use indicators

	Results per 1 m³ of plywood											
Indicator	Unit	A1-A3	C1	C2	С3	C4	D					
PERE	MJ	2.97E+04	2.07E-02	1.73E-01	2.07E-02	4.54E-01	2.11E+03					
PERM	MJ	3.29E+04	0	0	0	0	0					
PERT	MJ	6.26E+04	2.07E-02	1.73E-01	2.07E-02	4.54E-01	2.11E+03					
PENRE	MJ	1.31E+04	1.81E-01	1.41E+02	1.82E-01	3.68E+02	3.65E+03					
PENRM	MJ	1.41E+01	0	0	0	0	0					
PENRT	MJ	1.31E+04	1.81E-01	1.41E+02	1.82E-01	3.68E+02	3.65E+03					
SM	kg	0	0	0	0	0	0					
RSF	MJ	1.35E+04	0	0	0	0	0					
NRSF	MJ	0	0	0	0	0	0					
FW	m³	3.86E+01	5.48E-04	3.65E-02	5.49E-04	9.59E-02	1.12E+01					

Acronyms


- PERE: Use of renewable primary energy excluding renewable primary energy resources used as raw materials
- PERM: Use of renewable primary energy resources used as raw materials
- PERT: Total use of renewable primary energy resources
- PENRE: Use of non-renewable primary energy excluding nonrenewable primary energy resources used as raw materials
- PENRM: Use of non-renewable primary energy resources used as raw materials
- **PENRT**: Total use of non-renewable primary energy re-sources
- **SM**: Use of secondary material
- **RSF**: Use of renewable secondary fuels
- **NRSF**: Use of non-renewable secondary fuels
- **FW**: Use of net fresh water

Waste indicators

Results per 1 m³ of plywood										
Indicator	Unit	A1-A3	C1	C2	С3	C4	D			
Hazardous waste disposed	kg	1.95E-04	0	0	0	0	3.37E-02			
Non-hazardous waste disposed	kg	0	0	0	0	2.00E+00	2.25E+00			
Radioactive waste disposed	kg	0	0	0	0	0	0			

Output flow indicators

Results per 1 m³ of plywood										
Parameter	Unit	A1-A3	C1	C2	С3	C4	D			
Components for re-use	kg	0	0	0	0	0	0			
Material for recycling	kg	0	0	0	2.15E+02	0	0			
Materials for energy recovery	kg	1.32E-01	0	0	8.00E+01	0	0			
Exported energy, electricity	MJ	0	0	0	0	0	0			
Exported energy, thermal	MJ	0	0	0	0	0	0			





KAYU LAPIS INDONESIA

INTERPRETATION OF RESULTS

- Module A1-A3 contributes significantly to the impact generated by the whole life cycle.
- The electricity production process is the largest contributor to majority of the potential impacts followed by veneer production.
- Sensitivity analysis was conducted for different electricity consumption. The results show insignificant changes with average overall variation is no more than 20%. Therefore, the results are representative.









ADDITIONAL ENVIRONMENTAL INFORMATION

PT Kayu Lapis Indonesia company cares for the environment and plays a role in spatial planning, the proportion of green open spaces according to UU no. 26/2007, the company participates in watershed restoration programs, planting mangroves and providing plant seeds for the surrounding community.

- Planting of mangroves and vetiver around the company area has been running as many as 9856 and 525 trees
- Participation in the River Basin Recovery Program in the CDK IV Region:
 - 10,000 falcata tree seeds, for a group of farmers in District of Blado Batang
 - 10,000 falcata tree seeds, for a group of farmers in Village of Kaliputih Singorojo
- Plant Seed Assistance:
 - Mangrove 300, Trembesi 50, Ketapang 100, Palem Putri 50 for Environmental Association, Kendal
 - Mangrove 300, Trembesi 50, Ketapang 100, Palem Putri 50 for Departemen of Transportation, Kendal



ADDITIONAL SOCIAL AND ECONOMIC INFORMATION

For socio-economic activities, PT Kayu Lapis Indonesia provide social assistance on a routine or incidental basis, including the following:

- Ambulance services to take patients to hospitals
- Participation in building a prayer room, Korowelang Kulon village, Cepiring District
- Routine social assistance for the provision of electricity for village mosques
- Routine social assistance for the provision of clean water for villages
- Routine Social Fund assistance for Mororejo Village Development



DIFFERENCES VERSUS PREVIOUS VERSIONS

Editorial revision to the output flow indicators

• Amount in components for re-use are moved to materials for energy recovery

REFERENCES

Agency, U. E. (2018). *Wood: Material-Specific Data*. Retrieved from US Environment Protection Agency: https://www.epa.gov/facts-and-figures-about-materials-waste-and-recycling/wood-material-specific-data

Community Wood Reycling (2020). *Recycling Wood in the UK.* https://communitywoodrecycling.org.uk/what-we-do/recycling-wood-in-the-uk/

Complexity, E. (2020). OEC. Retrieved from https://oec.world/en

Energy, U. D. (2020). Maps and Data - Average Annual Vehicle Miles Traveled by Major Vehicle Category. Retrieved from US Department of Energy: https://afdc.energy.gov/data/10309

EPD International. (2019). C-PCR Wood and wood-based products for use in construction (EN 16485:2014). EPD International

EPD International. (2021). General Programme Instructions of the International EPD® System. Version 4.0. EPD International.

EPD International. (2021). Product Category Rules PCR 2019:14 Construction Products Version 1.25. EPD International.

ERIA. (2022). *Recyling Rate*. Retrieved from Regional Knowledge Centre for Marine Plastic Debris. https://rkcmpd-eria.org/recycling-rate/

European Commission. (2010). ILCD Handbook: General guide for Life Cycle Assessment - Detailed guidance. Luxembourg: European Union.

European Union. (2018). *European Wood.* Retrieved from European Wood: https://ec.europa.eu/research/participants/documents/downloadPublic?documentIds=080166e5bf1792ce&appId=PPGMS

International Organization for Standardization. (2006). Environmental management. Life cycle assessment. Principles and framework (ISO 14040:2006). International Organization for Standardization.

Love, Emma (2022). WRA: Four Million Tonnes of Waste Wood Processed in 2021. Retrieved from Resource Magazine. https://resource.co/article/wra-four-million-tonnes-waste-wood-processed-2021

World Bank Group. (2018). What a Waste 2.0 – *A Global Snapshot of Solid Waste Management to 2050.* https://documents1.worldbank.org/curated/en/697271544470229584/pdf/What-a-Waste-2-0-A-Global-Snapshot-of-Solid-Waste-Management-to-2050.pdf

CONTACT INFORMATION

Owner of the EPD



PT Kayu Lapis Indonesia

Desa Mororejo, Kaliwungu, Kendal, Jawa Tengah 51372 - Indonesia

Website

http://pt-kli.com/

Email

marketing@pt-kli.com

Phone

+62-24-866-2980

Social Media

Instagram: kayulapisindonesia

LCA Practitioner



PT Life Cycle Indonesia

Kencana Tower Lvl. Mezzanine, Business Park Kebon Jeruk, Jl. Meruya Ilir No. 88, Jakarta Barat – 11620 Indonesia

Phone

+62-21-3042-0634

Email

admin@lifecycleindonesia.com

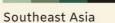
Programme operator



THE INTERNATIONAL EPD® SYSTEM

EPD International AB

Box 210 60 SE-100 31 Stockholm Sweden





EPD Southeast Asia

Kencana Tower Level M, Business Park Kebon Jeruk, Jl Raya Meruya Ilir No. 88, Jakarta Barat 11620,Indonesia

https://www.epd-southeastasia.com/Contact admin@epd-southeastasia.com



Environmental Product Declaration



PT Kayu Lapis Indonesia

Head Office

Desa Mororejo, Kaliwungu, Kendal Jawa Tengah 51372 - Indonesia

> **Website** http://pt-kli.com

